

ITEM #: EM1500 EMERSON 3 PACK,GOLD

COCKTAIL:52"X26"X18"

END:24"X22"X22"

Your furniture purchase is an investment. Here are a few tips to maximize the lifetime of your furniture with a minimal amount of effort. Properly caring for your furniture can help ensure that it looks great year after year.

Wood Furniture Maintenance:

- Always dust, wipe, and clean with the grain of the wood.
- Dust with a soft cloth. Dust will scratch the furniture surface if not removed properly.
- If a polished surface becomes foggy, rub it with a cloth dipped in a solution of one tablespoon vinegar to one quart of water. Rub softly with the grain until the surface is completely dry.
- Soap and water are not advisable for wood surfaces. Water can penetrate the finish and raise the grain on wood, causing damage.
- Remember to change dusting cloths frequently as dirty cloths may scratch your furniture's surface.

The Enemies of Wood:

- Moisture is wood's worst enemy. Liquid spills should be gently wiped up immediately. Coasters should be used under all beverages.
- Do not allow rubber or vinyl materials to lie on the furniture. Chemicals in rubber may leave a stain. Put a strip of felt or leather under accessories that have rubber or vinyl.
- Heat creates a chemical change in the furniture's finish, which result in a white spot. Use protective pads under hot dishes, appliances, etc.
- Sunlight's ultraviolet rays can damage the finish of furniture. Do not place furniture directly against a heater or radiator and do not place in the path of hot streams of air from central heating. This will cause extreme localized drying of the wood.

Marble Top Maintenance:

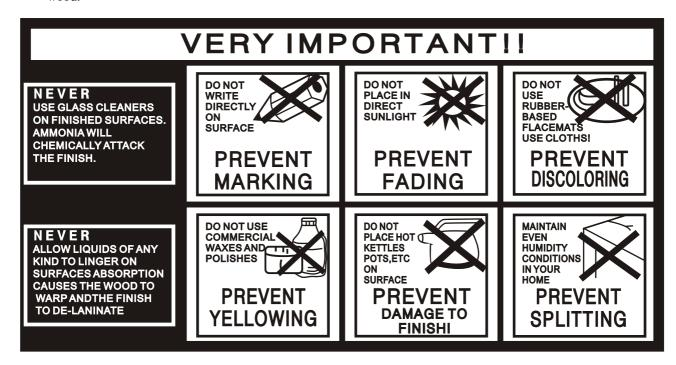
The surface of the marble on your table has been polished and sealed to create a generally non-porous surface. The stone has many natural characteristics including veining, hairline cracks, and color variations, which make up the stone's beauty.

To maintain the beauty of your marble:

- Protect surfaces from scratching, staining and etching by:
 - Keeping them free of debris or sharp objects.
 - Wiping up spills immediately
 - Avoiding contact with chemicals (particularly acid-based materials)
- Clean with PH neutral products or those especially formulated for use on stone.
- It is not recommended to use a water-based solvent for dark marble as it will remove the polish from the surface.

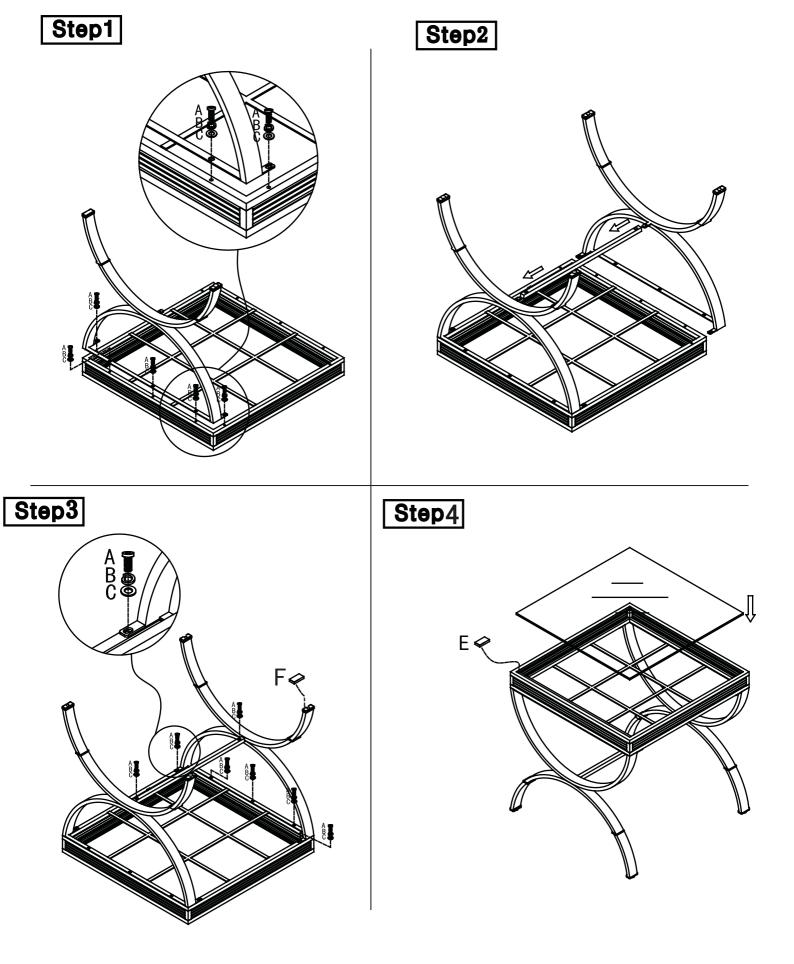
Caring for the Fabric on Upholstered Furniture:

- Frequent vacuuming of the entire upholstered area will prevent dust from settling into the fibers
- Professional cleaning is always recommended for all upholstered pieces.
- Do not use cleaning products containing brightening agents.



EM1500 Assembly Instruction

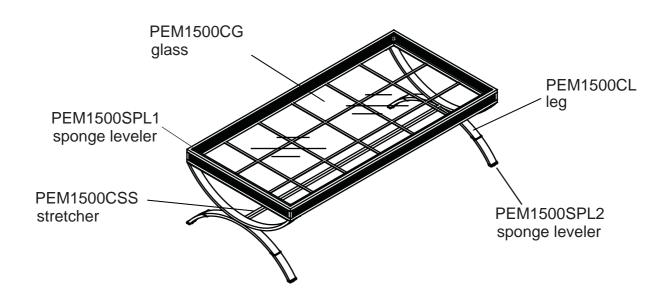
Please do not tighten bolts until the entire item is completely assembled.



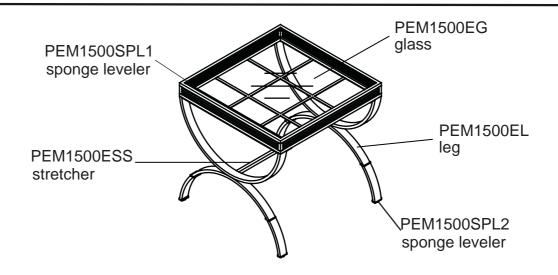
Hardware Pack#: PEM1500H

А	Cammun	36PCS	1/4"×15mm
В	0	36PCS	
С		36PCS	
D		1PC	4mm
Е		14PCS	
F		12PCS	

Parts For EM1500 Complete Hardware:# PEM1500H



COCKTAIL TABLE



END TABLE

PRODUCT DETAILS			
TOP LEG STRETCHER COLOR OF METAL PRODUCT SIZE	5MM TEMPERED GLASS METAL METAL GOLD COCKTAIL:52" × 26" × 18" END: 24" × 22" × 22"		
CARTON SIZE NET WEIGHT GROSS WEIGHT CU.FT.	55-1/2" ×27-3/4" ×8-1/2" 88.44LBS 90.64LBS 6.70'		

MADE IN CHINA