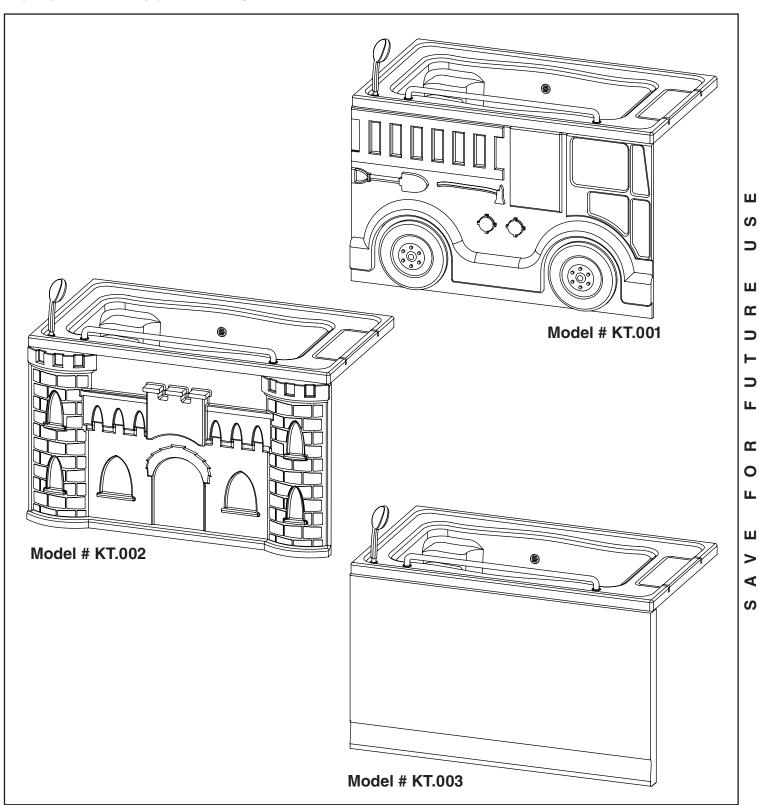
INSTALLATION INSTRUCTIONS



FUN BATH

Models # KT.001, KT.002, KT.003

Thank you for selecting American Standard - the benchmark of fine quality for over 100 years. To ensure this product is installed properly, please read these instructions carefully before you begin. (Certain installations may require professional help.) Also be sure your installation conforms to local codes.





WARNING: DROWNING HAZARD - Infants have DROWNED in bath tubs, ALWAYS

keep child with in adult's reach.

WARNING: Never leave child unattended when using tub.

WARNING: Never allow other children to substitute for adult supervision.

WARNING: Never lift this product with child in it.

WARNING: Never place this product in water, in a an adult bath tub or sink.

WARNING: Children can drown in as little as 1 inch of water, always bathe your child in

as little water as necessary.

WARNING: Always test the water temperature in bath, prior to placing child into tub,

water temperature should be 90°F to 100°F (32.2°C to 37.8°C).

WARNING: Always keep the drain open in the adult tub.

WARNING: Discontinue use of product if it becomes damaged, broken, or disassembled.




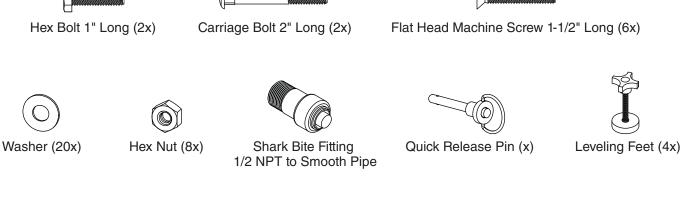
- 1. This product is for children 0-6 YEARS OF AGE.
- 2. MAXIMUM LOAD 250 lbs. (113.39 kg.) 250 lbs. load includes water and bather.
- 3. Never let child jump off of tub.
- 4. Never let child DIVE into or out of tub.
- **5.** Never let child use grab bar and/or front apron to climb into and out of tub **POTENTIAL TIPPING HAZARD.**
- **6.** Use mild soap and water to clean tub and front apron.
- **7.** Always place front apron back onto tub, after installation and regular cleaning **POTENTIAL TIPPING HAZARD.**
- 8. Never let child stand or sit on top deck of tub.

Parts List Front Apron Tub Upper Frame Tub Front Support (2x)









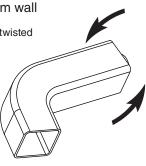
3 754695-100

Remove faucet spout from wall.

Some faucets have set screws on the bottom of spout. And need an Allen wrench to be removed.

Remove faucet spout from wall

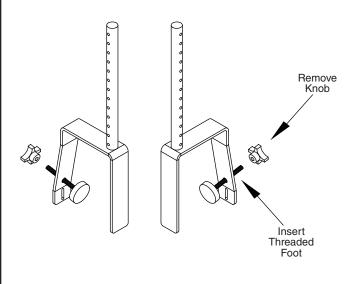
Some faucets only need to be twisted to be removed.



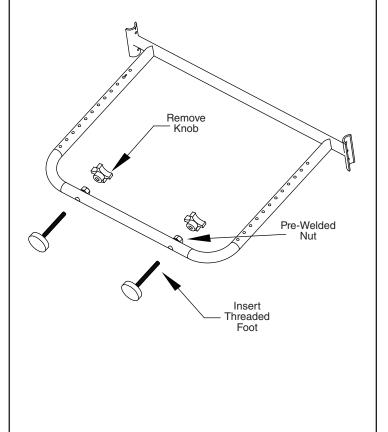
After removing faucet check if the water inlet pipe, is threaded or non-threaded. For non-threaded pipe use the SHARK BITE FITTING to attach to HAND HELD HOSE.

Threaded

Add LEVELING FEET to FRONT TUB SUPPORTS.



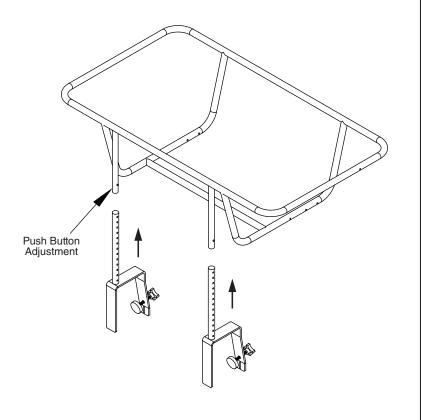
Add LEVELING FEET to LOWER FRAME.



5

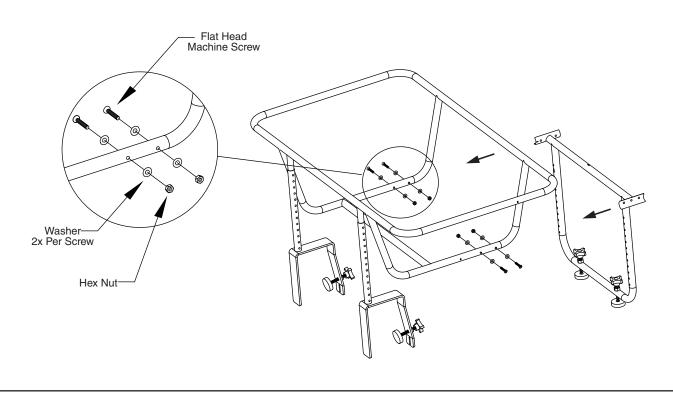
Add FRONT TUB SUPPORTS to UPPER FRAME.

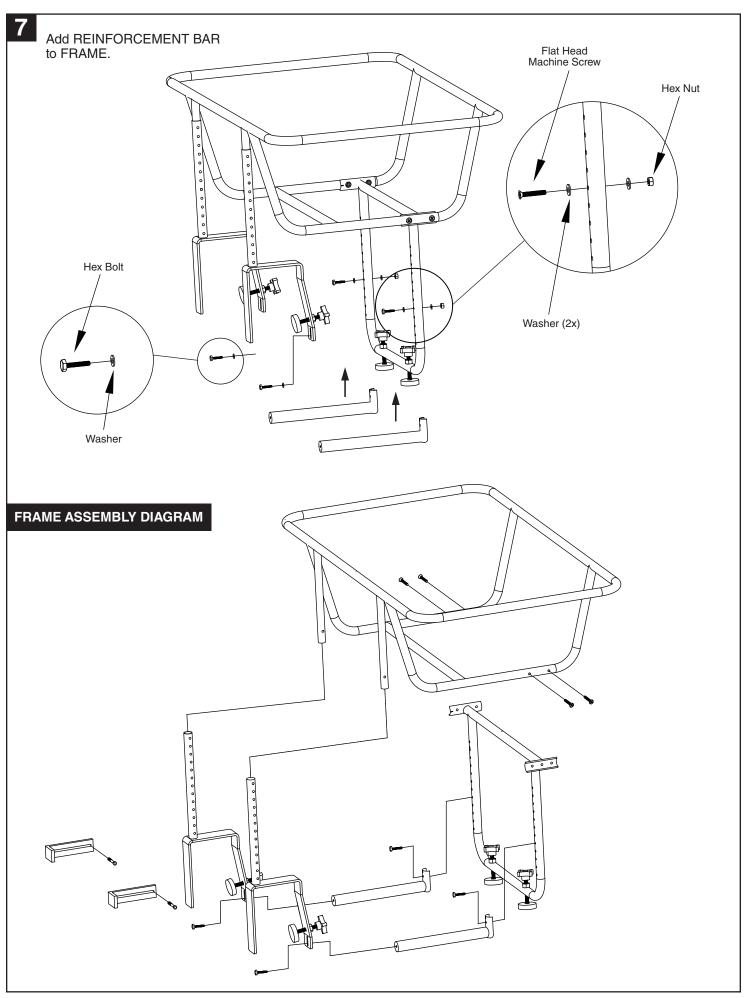
Use the QUICK PUSH BUTTON to lock FRONT TUB SUPPORT in place, at desired height.



6

Add LOWER FRAME to UPPER FRAME.





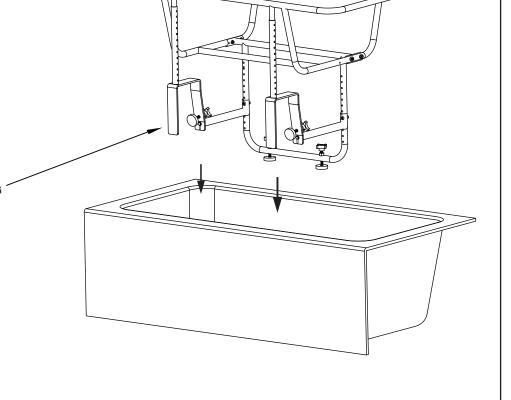


Mount FRAME to existing bath tub.

Adjust LEVELING FEET so frame sits on existing bath tub.

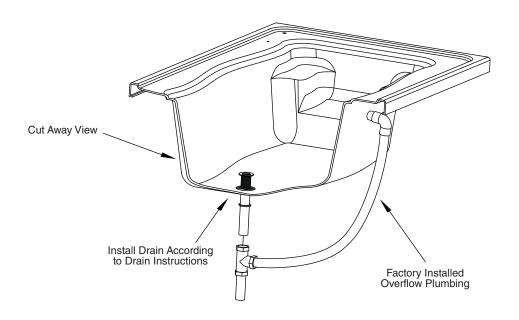
CAUTION: Be sure existing tub drain is in open position before installing the Fun Bath.

WARNING: Only hand tighten LEVELING FEET, overtightening can crack or puncture the preexisting tub.



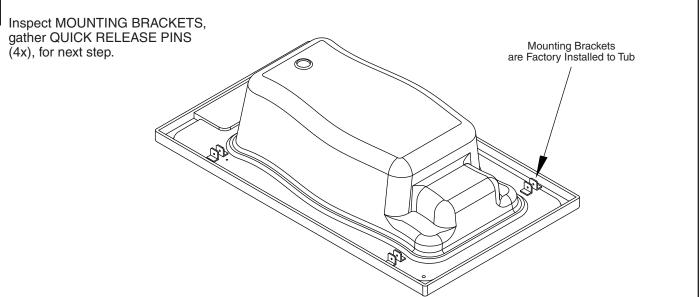
9

Drain and overflow install.



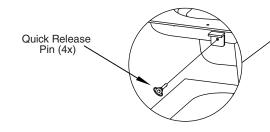
7

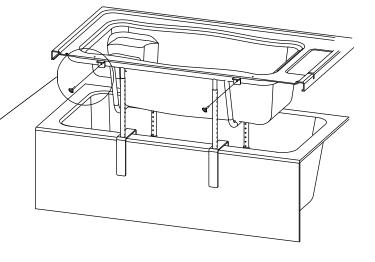




Place tub over frame, align MOUNTING BRACKETS with frame holes. Use QUICK

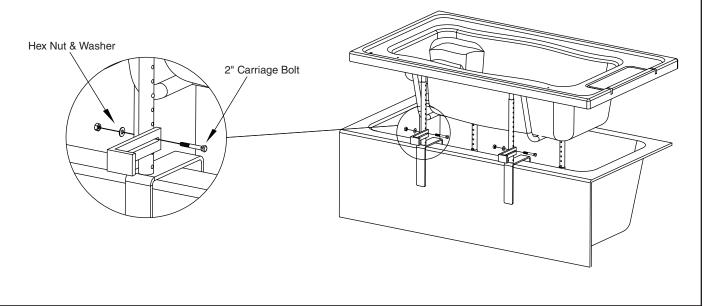
frame holes. Use QUICK
RELEASE PINS to secure tub
to frame.



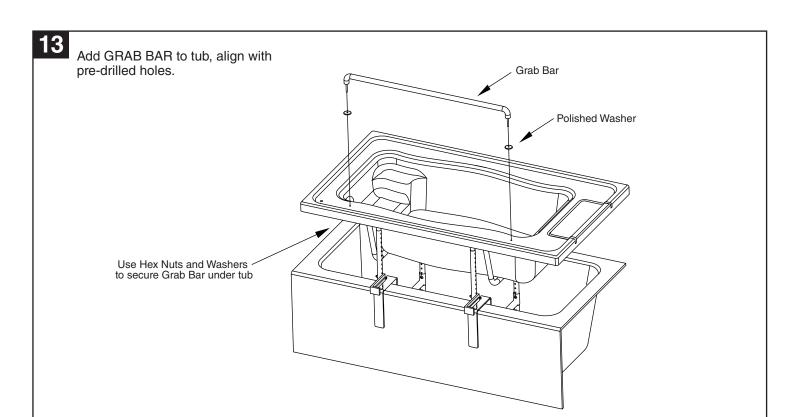


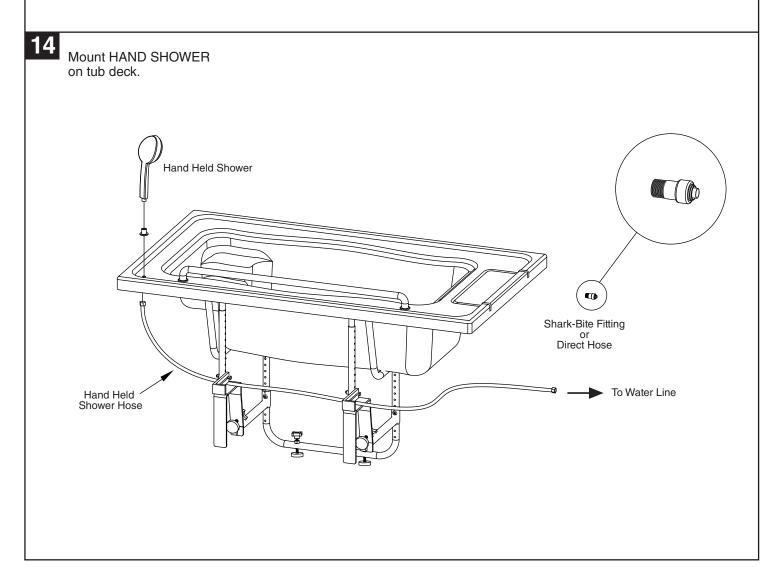
12

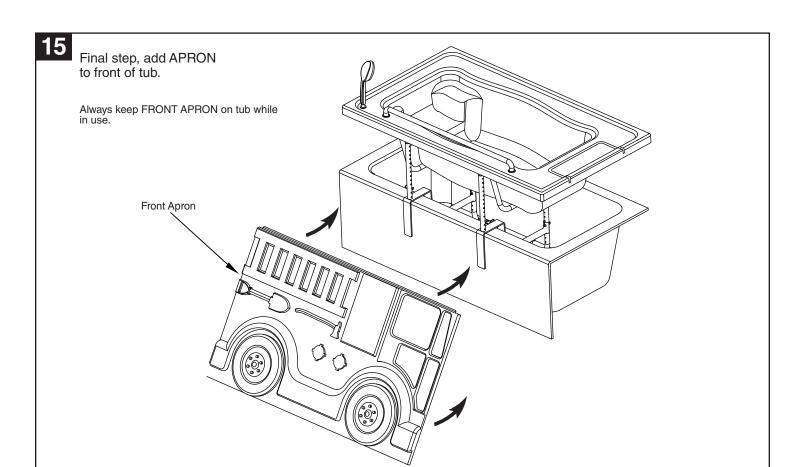
Add FRONT APRON BRACKETS (2x)



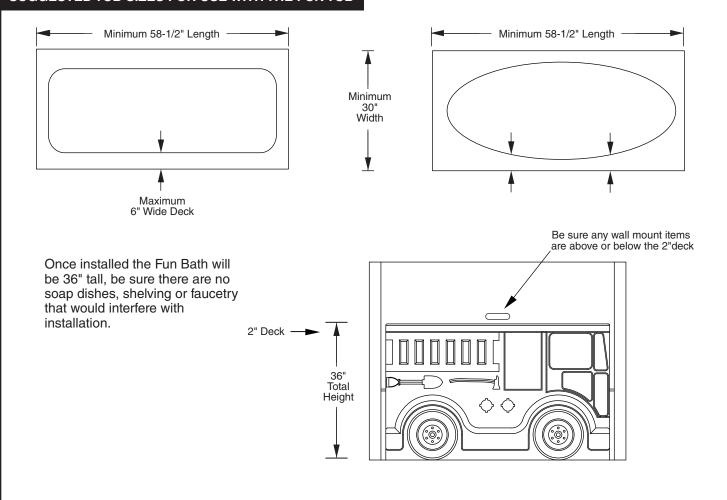
8







SUGGESTED TUB SIZES FOR USE WITH THE FUN TUB



10

LIMITED WARRANTY COVERAGE

AS America, Inc. "American Standard" Fun Baths are warranted in accordance with the following warranty:

This warranty is extended to the first purchaser and does not extend to products previously used as display models or products that have been modified or repaired by anyone else but American Standard unless approved by American Standard. American Standard premium acrylic Fun baths come with a fifteen (15) year warranty on the bathtub, ten (10) year warranty on the tub components.

WARRANTY LIMITATIONS

In the event of a defect in the material or workmanship of a product, defective products will be repaired or replaced. The manufacturer shall not be liable for the expense of removing defective products or installing replacement products or the expense of adjoining components such as tile, marble, wall panels, ceilings etc. No liability shall exist for incidental or consequential damages caused in whole or part by any defect in this product. No warranty, expressed or implied, including any warranty of merchantability or fitness for a particular purpose, shall apply after the warranty period described above. This warranty does not cover defects or damage caused by the common carrier or installer from, without limitation, any of the following: careless handling, lifting bathtubs by the piping, modification of the product for any reason, improper installation (including installation not in accordance with instructions provided with the unit), and acts of God.

RETURN POLICY

American Standard is committed to providing premium customer service. In the event that a product must be returned due to reasons other than defects, as mentioned in the warranty, the following procedures apply:

Requests for returns and/or exchanges must be made within 30 days of receipt of product. The product must be in its original packaging and received at American Standard in saleable condition. All returns will receive a **15% restocking fee** plus all freight costs of the original shipment and return shipment to American Standard.

All requests for return must first be approved.

In the United States:

American Standard Brands P.O. Box 6820 Piscataway, New Jersey 08855 Attention: Director of Consumer Affairs

For residents of the United States, warranty information may also be obtained by calling the following toll free number: (877) 304-2800 www.americanstandard.com

In Canada:

AS Canada ULC 5900 Avebury Rd. Mississauga, Ontario Canada L5R 3M3

Toll Free: (800) 387-0369 www.americanstandard.ca

11

In Mexico:

American Standard B&K Mexico S. de R.L. de C.V. Via Morelos #330 Col. Santa Clara Ecatepec 55540 Edo. Mexico Toll Free: 01-800-839-1200 www.americanstandard.com.mx