

SPECIFICATIONS

EASTHAM™ TWO HANDLE WIDESPREAD LAVATORY FAUCET

Model

D304015

Description

- 6" high spout, 4 3/4" spout length, laminar flow
- 50/50 pop-up drain assembly
- 3 hole mount
- Flow rate: 1.5 gpm @ 60 psi

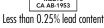
Standards



- UPC/cUPC
- NSF 61-9
- Energy Policy Act of 1992



• ASME A112.18.1



· Meets CA AB-1953



 ADA Accessibility Guidelines for Buildings and Facilities -4.27.4 Controls and Mechanisms

Flow Rate 2 2 1.5 0.5 20 40 PSI 80 80



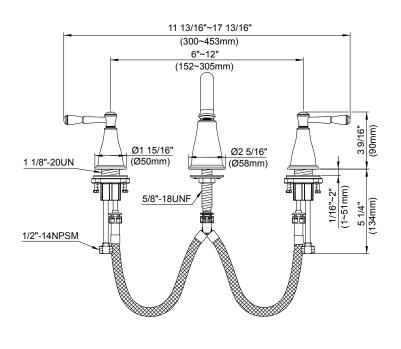


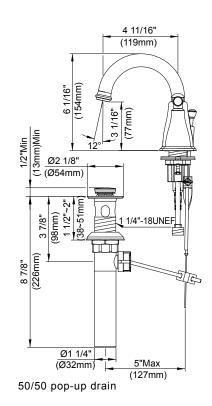
Finishes Available

- Chrome
- Other: Refer to Price List for additional finish

Warranty

Danze products are covered by a manufacturer's limited "lifetime" warranty for manufacturing defects.





Submittal Information:	
Job Name:	Location:
Contractor:	Contact #: