

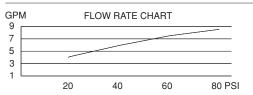
SPECIFICATIONS

SINGLE HANDLE PRESSURE BALANCE TUB & SHOWER FAUCET

Description

- · Single handle with massage showerhead
- All brass shower arm
- Combination 1/2" copper sweat/IPS 4-port hook up
- Diverter on valve (Tub & Shower Only)

Flow & Valving



Standards

- ASME A112.18.1
- CSA B125
- ASSE 1016
- Listed IAPMO/UPC
- Energy policy act of 1992
- ADA Accessibility Guidelines for Buildings and Facilities - 4.27.4 Controls and Mechanisms

D510046 (shown) CORSAIR™

With Diverter & Stops:

With Stops: D500546 (Shower only)

D510046 (Tub/Shower)

Available Colors & Finish

- Chrome
- Brushed Nickel (BN)

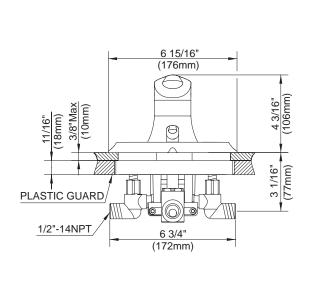
Trim Kits: (for use w/pressure balance valves)
D510046T (Tub/Shower trim)
D500546T (Shower only trim)

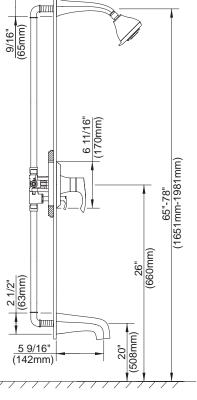
Special Packaging

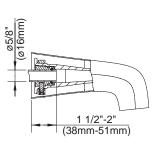
- This product also available with valve packaged separate from trim.
- Tub & Shower and Valve Only Escutcheon w/Diverter Trim Kit - use w/valve: D113000BT (w/diverter & stops)
- Shower Only & Valve Only Escutcheon w/o Diverter Trim Kit - use w/valve: D112000BT (w/stops) or D115000BT (w/o stops)
- Pressure Balance Valves are combination 1/2" copper sweat, 1/2" NPT threaded connectors for all ports.

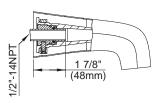
Warranty

Danze products are covered by a manufacturer's limited "lifetime" warranty for manufacturing defects.









Specific Features:

Submitted Model No.: _

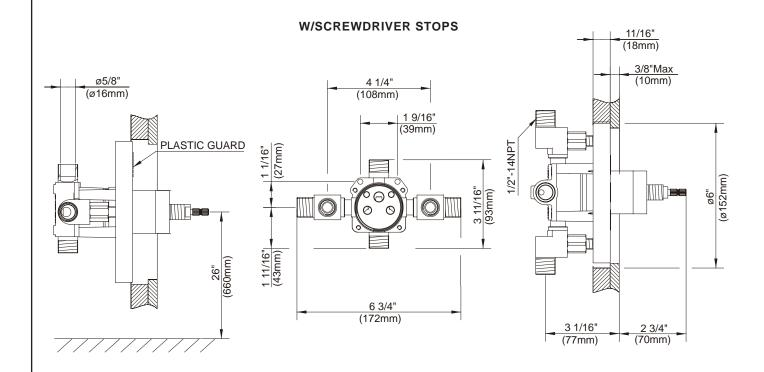
SD510046/09-07.01



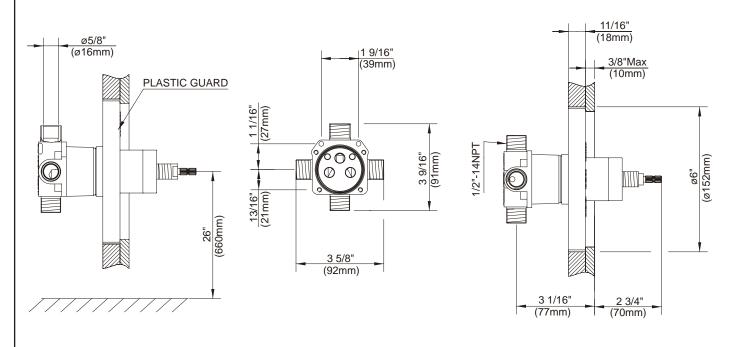
SPECIFICATIONS

SINGLE HANDLE PRESSURE BALANCE TUB & SHOWER VALVES

Critical Dimensions: Rough-in valve D112000BT (w/stops) & D115000BT (w/o stops)



W/O STOPS



Specific Features: _____ Submitted Model No.: _____

SD510046/09-07.01