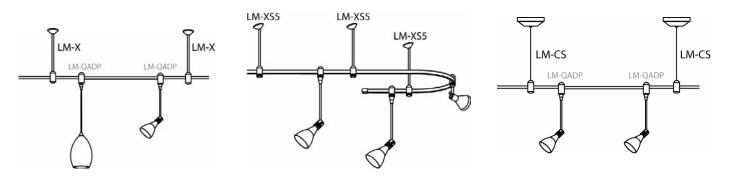


615 South Street
Garden City, NY 11530
Tel: 516.515.5000 Fax: 516.515.5050
www.waclighting.com

CATALOG NUMBER	<u>TYPE</u>
PROJECT	

#### **MONORAIL - COMPONENTS**

#### **SUSPENSION**



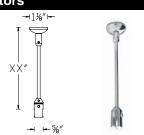
Ordering Matrix				_			_
Model	Part Number			Finish			
							]
LM	X (length)	XS (length)	TB (length)	CS (length)	BZ	СН	PT

Ordering Example (model number – part number – finish): LM-CS48-CH

# Track Suspension Connectors

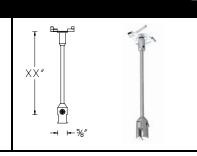
## Standard Ceiling Standoff

LM-X3-color LM-X4-color LM-X5-color



#### **T-Bar Ceiling Standoff**

LM-TB3-color LM-TB4-color LM-TB5-color



#### Description

Rigid suspension support for monorail system. Compatible with plaster, panel, and wood type ceilings. Use two per 4' section of rail and three per 8' section. More supports should be used on installations with complex or frequent curves.

Available in 3", 4 1/2", and 5 3/4" lengths. Two LM-X's can be combined to make a longer drop with the addition of an LM-RI coupler.

Available in Designer Bronze (BZ), Chrome (CH), and Platinum (PT).

#### Description

Rigid suspension support for monorail system. Used on T-Bar ceiling installations where the mounting point will be on the T-Grid itself. Use two per 4' section of rail and three per 8' section. More supports should be used on installations with complex or frequent curves.

Available in 3", 4  $\frac{1}{2}$ ", and 5  $\frac{3}{4}$ " lengths. Two LM-TB's can be combined to make a longer drop with the addition of the LM-RI coupler.

Available in Designer Bronze (BZ), Chrome (CH), and Platinum (PT).

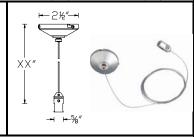
#### **Sloped Ceiling Standoff**

LM-XS5-color



#### **Aircraft Cable Standoff**

LM-CS48-color LM-CS96-color



#### Description

Rigid suspension support for monorail system. Used on sloped ceilings. Compatible with plaster, panel, and wood type ceilings. Use two per 4' section of rail and three per 8' section. More supports should be used on installations with complex or frequent curves.

Available in a 5  $^{3}4$ " length. Two LM-XS5's can be combined to make a longer drop with the addition of the LM-RI coupler.

Available in Designer Bronze (BZ), Chrome (CH), and Platinum (PT).

### Description

Flexible suspension support for monorail system. Compatible with plaster, panel, and wood type ceilings. Can be used on sloped ceilings. Use two per 4' section of rail and three per 8' section. More supports should be used on installations with complex or frequent curves.

Available in 48" and 96" lengths. Can be field shortened without the need for any additional parts.

Available in Designer Bronze (BZ), Chrome (CH), and Platinum (PT).