

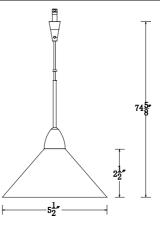
| CATALOG | NUMBER |
|---------|--------|
|         |        |
| PROJECT |        |

| ΓY | Έ | Ε |
|----|---|---|
|    |   |   |

SHINE COLLECTION

## QUICK CONNECT™ PENDANT - MICHA





| Ordering Number for Canopy Application |                     |    |    |
|--|---------------------|----|----|
| Model Number                           | Socket Set Finishes |    |    |
| MP559-MR                               | BN                  | СН | DB |

| _Ordering Number for all QUICK CONNECT™ Systems |           |  |  |
|---|-----------|--|--|
| Model   | Glass     | Socket Set Finish                                      |  |
|   |           |  |  |
| QP559   | MR=Mirror | BN – Brushed Nickel<br>CH – Chrome<br>DB – Dark Bronze |  |

Example (Model-Glass/Socket Set Finish) : QP559-MR/BN

| Product Deta               | ils  | Specification Features   |
|----------------------------|--|--|
| Description:<br>Materials: | <ul> <li>Complete set includes hand blown clear glass shade coated mirror shiver and black grout, socket set and lamp for use with all WAC QUICK CONNECT™ systems. May also be compatible with other manufacturers quick connect systems. Consult WAC for system compatibility information.</li> <li>QP559-MR/BN consists of three parts: <ol> <li>G559-MR</li> <li>Mirror art glass shade</li> <li>QP-501-BN</li> </ol> </li> </ul> | <ul> <li>QP559 requires proper QUICK<br/>CONNECT<sup>™</sup> adapter to use with<br/>WAC's low voltage rail and track<br/>systems (DUORAIL<sup>™</sup>,<br/>SOLORAIL<sup>™</sup> and Linear track), line<br/>voltage track systems,<br/>(FLEXRAIL1<sup>™</sup> and 120v track) and<br/>monopoint and multipoint canopies.</li> </ul> |
|                            | (1) JC-50 Halogen Bi-Pin lamp (included)   |  |
| Socket:                    | Include 6' of braided cable and hang-straight tube.  | <ul> <li>Complete set should include glass<br/>shade (G559-MR), socket set and</li> </ul>  |
| Shade:                     | The colorful designer look of hand blown, cased glass pendants etched in an assortment of candy colors. The glass  | lamp   |
|                            | shade measures as follows: 2 $\frac{1}{2}$ " H x 5 $\frac{1}{2}$ " Ø   | • 6' long socket set cable, field cuttable   |
| Wattage:                   | 12v 50w max.   | <ul> <li>Socket set finishes include Brushed</li> </ul>  |
| Finish:                    | MR/BN - Clear glass shade coated mirror shiver and black<br>grout and Brushed Nickel socket  | Nickel (BN), Chrome (CH)& Dark<br>Bronze (DB)  |
|                            | MR/CH - Clear glass shade coated mirror shiver and black<br>grout and Chrome socket  | • 5 year product warranty.   |
|                            | MRDB - Clear glass shade coated mirror shiver and black<br>grout and Dark Bronze socket  |  |
| Listing:                   | UL & CUL Listed.   |  |



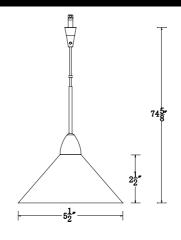
SHINE COLLECTION

TYPE

PROJECT

## QUICK CONNECT<sup>TM</sup> PENDANT - MICHA





| _Ordering Number for Canopy A                  | oplication          |               |                                     |               |
|--|---------------------|---------------|-------------------------------------|---------------|
| Model Number                                   | Socket Set Finishes |               |                                     |               |
| MP559-GL                                       | BN                  | CH            |                                     | DB            |
| Ordering Number for all QUICK CONNECT™ Systems |                     |               |                                     |               |
| Model  | Glass               |               | Sock                                | et Set Finish |
|  |                     |               |                                     |               |
| QP559  | GL=Gold             | <b>CH</b> – C | rushed Nicke<br>hrome<br>ark Bronze | I             |

Example (Model-Glass/Socket Set Finish): QP559-GL/BN

| Product Deta               | ils  | Specification Features   |
|----------------------------|--|--|
| Description:<br>Materials: | Complete set includes hand blown clear glass shade coated<br>gold glass shiver and yellow grout , socket set and lamp for<br>use with all WAC QUICK CONNECT™ systems. May also be<br>compatible with other manufacturers quick connect systems.<br>  | <ul> <li>QP559 requires proper QUICK<br/>CONNECT<sup>™</sup> adapter to use with<br/>WAC's low voltage rail and track<br/>systems (DUORAIL<sup>™</sup>,<br/>SOLORAIL<sup>™</sup> and Linear track), line<br/>voltage track systems,<br/>(FLEXRAIL1<sup>™</sup> and 120v track) and<br/>monopoint and multipoint canopies.</li> </ul> |
| Socket:                    | Include 6' of braided cable and hang-straight tube.  | Complete set should include glass  |
| Shade:                     | The colorful designer look of hand blown, cased glass pendants etched in an assortment of candy colors. The glass shade measures as follows: 2 $\frac{1}{2}$ " H x 5 $\frac{1}{2}$ " Ø   | shade (G559-GL), socket set and lamp   |
| Wattage:                   | 12v 50w max.   | <ul> <li>6' long socket set cable, field<br/>cuttable</li> </ul>   |
| Finish:                    | <ul> <li>GL/BN - Clear glass shade coated gold glass shiver and yellow grout and Brushed Nickel socket</li> <li>GL/CH - Clear glass shade coated gold glass shiver and yellow grout and Chrome socket</li> <li>GL/DB - Clear glass shade coated gold glass shiver and yellow grout and Dark Bronze socket</li> </ul> | <ul> <li>Socket set finishes include Brushed<br/>Nickel (BN), Chrome (CH)&amp; Dark<br/>Bronze (DB)</li> <li>5 year product warranty.</li> </ul>   |
| Listing:                   | UL & CUL Listed.   |  |

WAC Lighting reserves the right to modify the design of our products as part of the company's continuous improvement program.



SHINE COLLECTION

615 South Street Garden City, NY 11530 Tel:516-515-5000 Fax:516-515-5050 www.waclighting.com

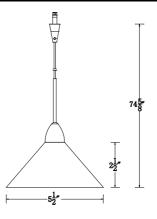
| CATALOG | NUMBER |
|---------|--------|
|         |        |
|         |        |
| PROJECT |        |

|   | `` |   | _ |
|---|----|---|---|
| L | Y  | ~ | - |
|   |    |   |   |
|   |    |   |   |

PROJECT

## QUICK CONNECT™ PENDANT - MICHA





| Ordering Number for Canopy | Application         |    |    |
|----------------------------|---------------------|----|----|
| Model Number               | Socket Set Finishes |    |    |
| MP559-DIC                  | BN                  | СН | DB |

| Ordering Number for all QUICK CONN | ECT™ Systems |  |
|------------------------------------|--------------|--|
| Model                              | Glass        | Socket Set Finish                                      |
|                                    |              |  |
| QP559                              | DIC=Dichroic | BN – Brushed Nickel<br>CH – Chrome<br>DB – Dark Bronze |

Example (Model-Glass/Socket Set Finish) : QP559-DIC/BN

| Product Deta               | ils   | Specification Features   |
|----------------------------|---|--|
| Description:<br>Materials: | <ul> <li>Complete set includes hand blown clear glass shade coated dichroic glass shiver and white grout, socket set and lamp for use with all WAC QUICK CONNECT™ systems. May also be compatible with other manufacturers quick connect systems. Consult WAC for system compatibility information.</li> <li>QP559-DIC/BN consists of three parts:         <ul> <li>(1) G559-DIC</li> <li>Dichroic art glass shade</li> <li>(1) QP-501-BN</li> <li>Pendant socket set</li> <li>(1) JC-50</li> </ul> </li> </ul> | <ul> <li>QP559 requires proper QUICK<br/>CONNECT™ adapter to use with<br/>WAC's low voltage rail and track<br/>systems (DUORAIL™,<br/>SOLORAIL™ and Linear track), line<br/>voltage track systems,<br/>(FLEXRAIL1™ and 120v track) and<br/>monopoint and multipoint canopies.</li> </ul> |
| Socket:                    | Include 6' of braided cable and hang-straight tube.   | <ul> <li>Complete set should include glass<br/>shade (G559-DIC), socket set and</li> </ul>   |
| Shade:                     | The colorful designer look of hand blown, cased glass pendants etched in an assortment of candy colors. The glass   | lamp   |
|                            | shade measures as follows: 2 $\frac{1}{2}$ " H x 5 $\frac{1}{2}$ " Ø  | <ul> <li>6' long socket set cable, field<br/>cuttable</li> </ul>   |
| Wattage:                   | 12v 50w max.  | <ul> <li>Socket set finishes include Brushed</li> </ul>  |
| Finish:                    | DIC/BN - clear glass shade coated dichroic glass shiver and<br>white grout and Brushed Nickel socket  | Nickel (BN), Chrome (CH)& Dark<br>Bronze (DB)  |
|                            | DIC/CH - clear glass shade coated dichroic glass shiver and<br>white grout and Chrome socket  | • 5 year product warranty.   |
|                            | DIC/DB - clear glass shade coated dichroic glass shiver and<br>white grout and Dark Bronze socket   |  |
| Listing:                   | UL & CUL Listed.  |  |