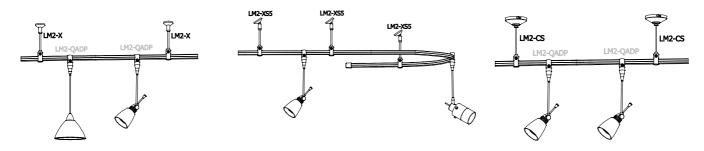


Garden City, NY 11530 Tel:516-515-5000 Fax:516-515-5050 www.waclighting.com

<u>CATALOG NUMBER</u>	<u>TYPE</u>
PROJECT	

DUORAIL™ - COMPONENTS



Ordering Matrix									
Model	Part Number				Finish				
]		
LM2	X (length)	XS (length)	TB (length)	CS (length)	BN	СН	DB		

Ordering Example (model number – part number – finish): LM2-CS48-BN

Track Suspension Connectors Standard Ceiling Standoff T-Bar Ceiling Standoff LM2-X3-color LM2-TB3-color LM2-X5-color LM2-TB5-color LM2-X8-color LM2-TB8-color Description Description Rigid suspension support for Duorail™ system. Compatible with Rigid suspension support for Duorail™ system. Used on T-Bar ceiling plaster, panel, and wood type ceilings. Use two per 4' section of rail and installations where the mounting point will be on the T-Grid itself. Use two

three per 8' section. More supports should be used on installations with complex or frequent curves.

Available in 3 3/8",5", and 8 1/16" lengths. Two LM2-X's can be combined to make a longer drop with the addition of an LM-RI coupler.

Available in Designer Brushed Nickel (BN), Chrome (CH), and Dark Bronze (DB).

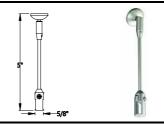
per 4' section of rail and three per 8' section. More supports should be used on installations with complex or frequent curves.

Available in 3 3/8",5",and 8 1/16" lengths. Two LM2-TB's can be combined to make a longer drop with the addition of the LM-RI coupler.

Available in Designer Brushed Nickel (BN), Chrome (CH), and Dark Bronze (DB).

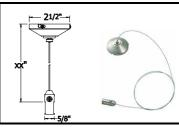
Sloped Ceiling Standoff

LM2-XS5-color



Aircraft Cable Standoff

LM2-CS48-color LM2-CS96-color



Description

Rigid suspension support for Duorail™ system. Used on sloped ceilings. Compatible with plaster, panel, and wood type ceilings. two per 4' section of rail and three per 8' section. More supports should be used on installations with complex or frequent curves.

Available in a 5" length. Two LM2-XS5's can be combined to make a longer drop with the addition of the LM-RI coupler.

Available in Designer Brushed Nickel (BN), Chrome (CH), and Dark Bronze (DB)

Description

Flexible suspension support for Duorail™ system. Compatible with plaster, panel, and wood type ceilings. Can be used on sloped ceilings. Use two per 4' section of rail and three per 8' section. More supports should be used on installations with complex or frequent curves.

Available in 48" and 96" lengths. Can be field shortened without the need for any additional parts.

Available in Designer Brushed Nickel (BN), Chrome (CH), and Dark Bronze (DB).