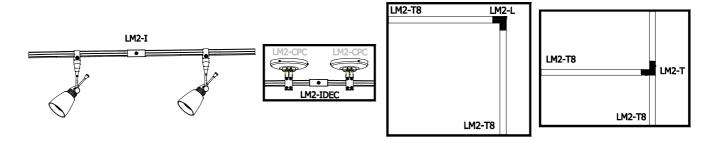


615 South Street Garden City, NY 11530 Tel:516-515-5000 Fax:516-515-5050 www.waclighting.com

CATALOG NUMBER	<u>TYPE</u>
PROJECT	

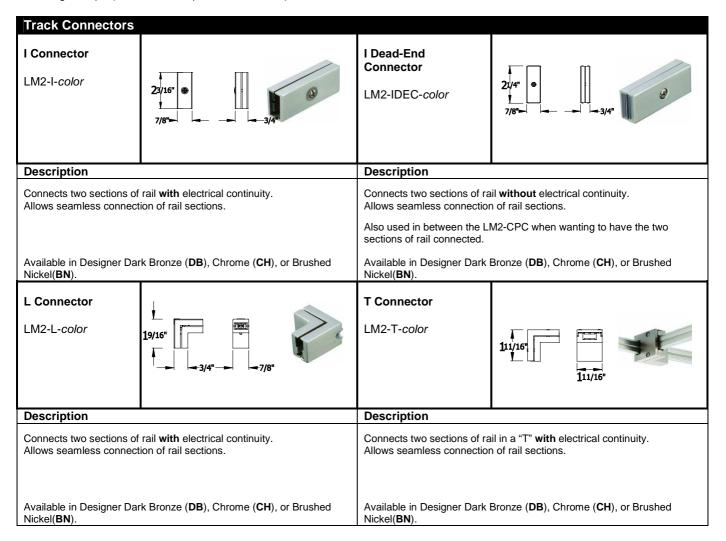
DUORAIL™ – COMPONENTS

CONNECTORS



Ordering Matrix							
Model		Part Number			Finish		
]			
LM2	I	IDEC	L	Т	DB	CH	BN

Ordering Example (model number - part number - finish): LM2-I-BN



WAC Lighting reserves the right to modify the design of our products as part of the company's continuous improvement program.

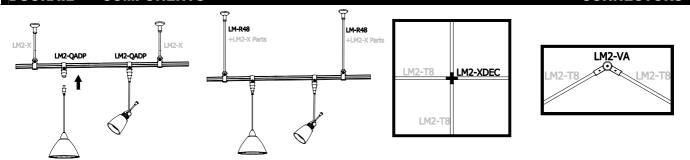


615 South Street Garden City, NY 11530 Tel:516-515-5000 Fax:516-515-5050 www.waclighting.com

CATALOG NUMBER	<u>TYPE</u>
PROJECT	

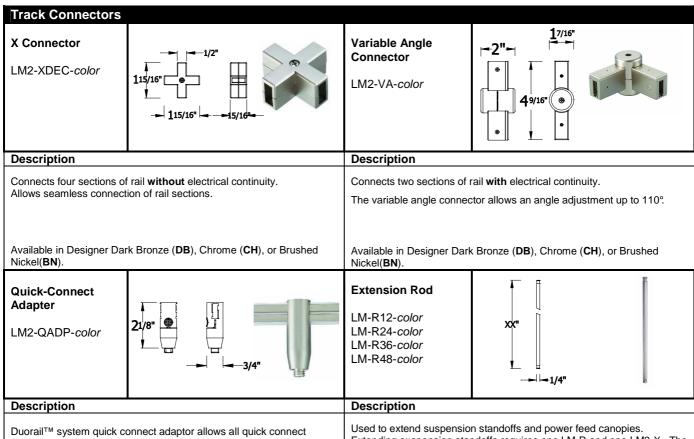
DUORAIL™ – COMPONENTS

CONNECTORS



Ordering Matrix							
Model	Part Number			Finish			
					[
LM2	XDEC	VA	QADP	*R(length)	DB	CH	BN

Ordering Example (model number – part number – finish): LM2-QADP-BN. * Extension rod share the same model number as Solorail™ extension.



elements (QF track heads or QP pendants) to be used with the LM2 system rail. The adaptor contains a threaded nipple for quick connect socket sets and attaches anywhere along the LM2 track. One adaptor must be ordered for each quick connect element used on a system.

Used to extend suspension standoffs and power feed canopies. Extending suspension standoffs requires one LM-R and one LM2-X. The LM2-CPC and LM2-WPC power feeds require four LM-R's for extension, and the LM2-DCPC requires eight LM-R.

The LM-R Extension Rods come in lengths of 12", 24", 36", 48" and can be field cut to other lengths as well as extended to longer lengths with the use of the LM-RI coupler.

Available in Designer Dark Bronze (${\bf DB}$), Chrome (${\bf CH}$), or Brushed Nickel(${\bf BN}$).

Available in Designer Dark Bronze (**DB**), Chrome (**CH**), or Brushed Nickel(**BN**).