# COMMERCIAL

## Specifications

#### SINK DESCRIPTION

- Manufactured of 20 gauge stainless steel
- The large bowl is a minimum of 21" wide by 16" and is 5-1/2" deep
- The sink ledge has four fixture mounting holes, 1-1/2" in diameter and 4" on center
- Has one 3-1/2" diameter recessed drain opening located left rear of bowl
- Soundshield undercoating maximizes sound deadening and inhibits condensation
- Made in USA
- Includes all necessary mounting hardware

#### **CUT OUT DIMENSIÓNS**

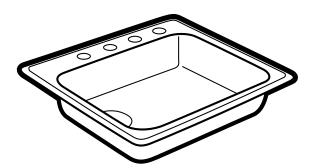
• Cut out dimensions are 24-3/8" x 21-3/8", with a 3/8" corner radius. A tolerance of plus or minus 1/16" is acceptable

#### **STANDARDS**

- Third party certified to meet ASME A112.18.1/CSA B-125.1 and all applicable specifications referenced therein
- Certified to NSF 61/9
- Complies with California Proposition 65 and with the Federal Safe Drinking Water Act
- ADA 🔥 for lever handles

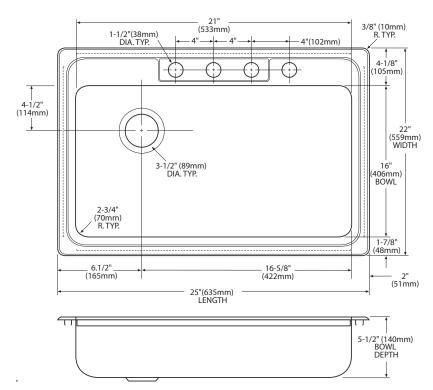
#### WARRANTY

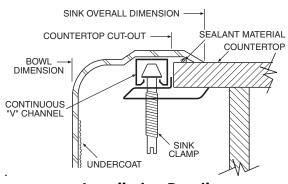
· Warranted for five years against material or manufacturing defects



Single Bowl Kitchen Sink Model: 22130 (C-2522-4-HL)







#### **Installation Detail**

### **CRITICAL DIMENSIONS**

(DO NOT SCALE)