

BROCKWAY ™

WASH SINK

K-3200

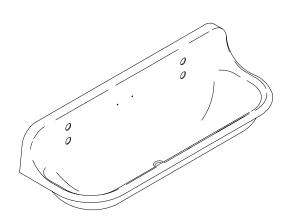
FEATURES

- 3'
- Cast iron
- Acid resistant enamel finish
- Faucet and soap dish drillings

CODES/STANDARDS APPLICABLE

Specified model meets or exceeds the following:

- ASME/ANSI A112.19.1M
- IAPMO/UPC
- Canadian Standards Association (CSA)
- State of Massachusetts



COLORS/FINISHES

• 0 White

Accessories:

CP Polished Chrome
BC Bright Chrome
RP Rough Plate
NA None Applicable

SPECIFIED MODEL:

Model	Description	Colors/Finishes		
K-3200	3' wash sink	□0 White		
Optional Accessories				
K-8820	1-1/2" sink strainer	□СР		
K-8880	Soap dish	□BC		
K-8892	Wash sink faucet	□RP		

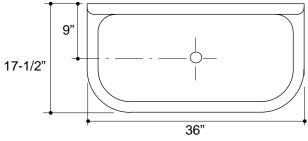
PRODUCT SPECIFICATION:

The wash sink shall be 3' in length. Sink shall be made of cast iron with acid resistant enamel finish. Sink shall have faucet and soap dish drillings. Sink shall be Kohler Model K-3200-_____.

BROCKWAY TM

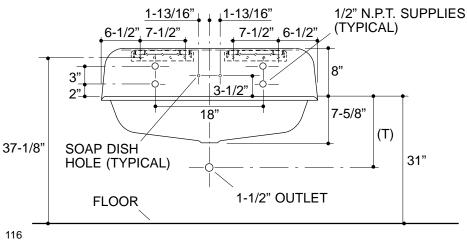
PRODUCT INFORMATION

Fixture*:		basin area	water depth		
Lavatory		32" x 14"	7"		
Outlet	2-1/8" D.				
Faucet holes	1-1/2" D.				
Number of fauce	2				
Soap dish holes	5/16" D.				
Number of soap	1				
* Approximate measurements for comparison only.					
Included Components:					
Hangers	64508				



Roughing-In Notes

(T) Drain typically 11-7/8".



PRODUCT DIAGRAM

