

BIKE HANGER | PIW-1R INSTRUCTIONS

WWW.RACORSTORAGESOLUTIONS.COM

TOOLS REQUIRED



Phillips driver



1/8" Drill bit



Drill

PARTS LIST



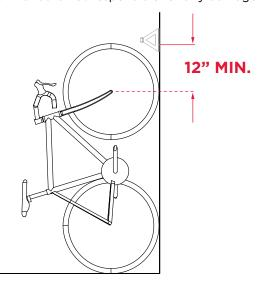
x1 Folding bike rack



2" (5 cm) wood screws

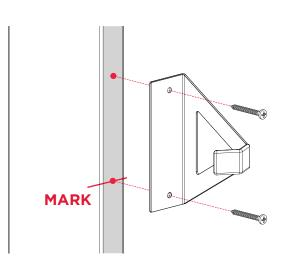
WARNING

Please read installation instructions carefully prior to installing. Before using the product thoroughly test the fully-weighted product (with equipment in place) to ensure the product has been installed properly. Do not allow children to play on product. ITW Brands is not responsible for any damage resulting from improper installation, overloading or product failure.

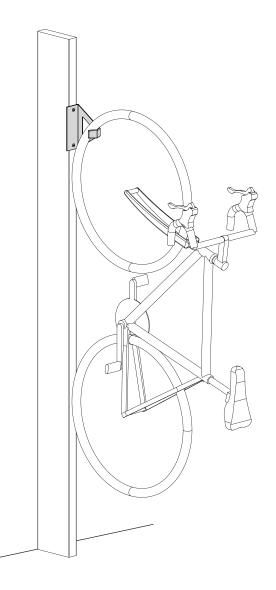


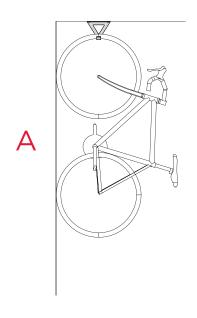
Stand your longest bike on its rear tire with both tires against wall.

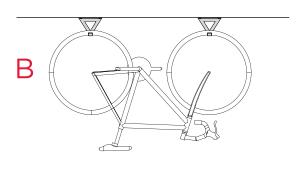
Make a mark at least 12" up from where front tire touches wall to allow rear tire to clear ground.



2 Mark holes through rack mounting plate, drill 1/8" pilot holes and install screws into stud. Tighten screws firmly.









USING THE BIKE HANGER

Hook the front bike tire behind the hook and allow the bike to hang vertically.

B BIKE HANGER VARIATIONS

A The hanger may be mounted on the ceiling with the bike wheels resting against the wall.

B Dual hangers may be used to mount the bike completely on the ceiling.

Limited Warranty: These products are sold "as is" without any express or implied warranties. ITW Brands' sole liability, if any, shall be to replace this product or refund the purchase price. The performance of these products is subject to variable conditions and maximum load ratings are shown for comparison purposes only.

PIW-1R

Made in China

ITW Brands, A division of Illinois Tool Works Inc. 955 National Parkway, Suite 95500 Schaumburg, IL 60173 800-783-7725 www.RacorStorageSolutions.com Email: racorcs@itwbrands.com

© 2011 Illinois Tool Works Inc.

Racor and Racor logo are registered trademarks of Illinois Tool Works Inc.

racor°

Thank you for purchasing this product. Racor storage and organizational solutions will inspire and put you back in control of your space. Racor has the largest variety of solutions to organize and store bikes, sports equipment, lawn and garden supplies, bulky items like ladders and totes, and clutter items like tools. Please visit

www.RacorStorageSolutions.com for other great organizational products.