TECHNICAL DATA SHEET -

Solid•Point[™] Flat Panel Straight Column Mount (extension column not included)



MODEL: PLCM-2



Model **PLCM-2** Flat Panel Straight Column Mount is designed to support a 32" to 61" plasma screen. Accessory extension column, ceiling plate, and screen adapter plate not included.

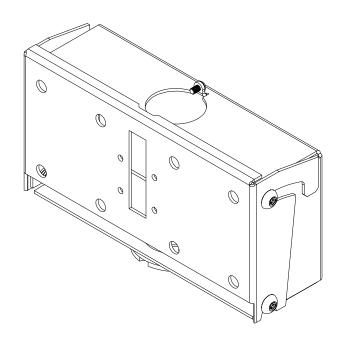
Weight	Shipping Weight	Shipping Carton Dimensions
5.8 lb (2.6 kg)	7.5 lb (3.4 kg)	12.25 x 9.62 x 4 (311 x 244 x 102)
All dimensions: inch (mm) unless otherwise specified		

Features:

- Heavy gauge cold rolled steel construction
- Scratch resistant black fused epoxy finish
- 360° swivel
- 0° to 20° adjustable tilt
- Theft-resistant Penta-Pin[™] security screws

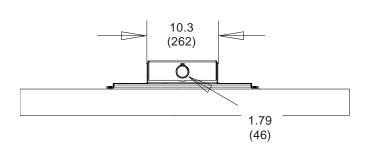
Accessories:

- Ceiling plate
- Fixed length (EXT models) or adjustable length (ADJ models) extension columns
- Screen adapter plates (PLP models)



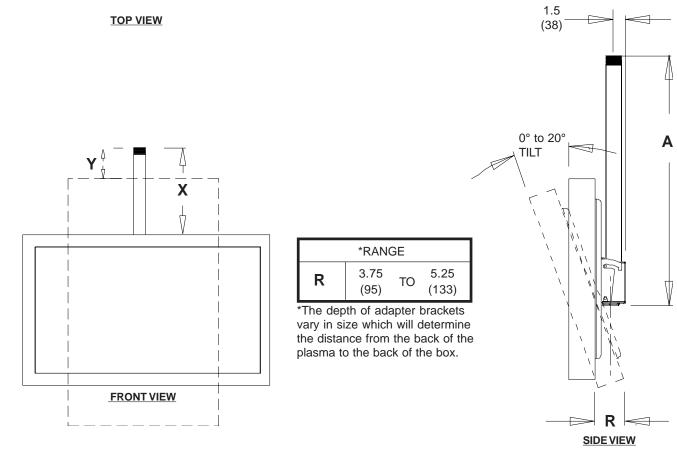
ARCHITECTS SPECIFICATIONS

The monitor mount shall be a Peerless model **PLCM-2** and shall be mounted where indicated on the plans. It shall be constructed of heavy gauge cold rolled steel, steel tubing and finished with scratch resistant Black Fused Epoxy. It shall feature a 0° to 20° range of tilt. Assembly and installation shall be done according to instructions provided by the manufacturer.



A = length of fixed length (EXT models) or adjustable length (ADJ models) extension column

Landscape: X = A - (1/2 (height of plasma)) - 2.68" Portrait: Y = A - (1/2 (width of plasma)) - 2.68"



Sheet No. 200-9776-4 04-07-05

Issued: 02-14-03