

# 120V Linear Pendant: Silhouette 28 & 36

location: DAMP interior

# **SPECIFICATIONS:**

#### DESCRIPTION

Cable-hung linear pendant with handcrafted glass diffuser.

## LAMPING

40W low-pressure G9 Halogen 120V lamps, *included*. Lamps are suitable for use in an open fixture.

#### DIFFUSER

Shade shall be handcrafted glass of various decors.

Silhouette 28: 27.625" L x 5.5"W x 6.375" H, LS3 Fixture: 3x G9 lamps

Silhouette 36: 35.5" L x 5.875" W x 6.75" H, LS4 Fixture: 4x G9 lamps

#### CORD

Standard cord is 10' AWM-type. Clear or bronze tint coordinates with metal finish. 2x 18" cord sleeves for optional use included. See next page for ordering additional sleeves.

## CANOPY

Canopy (10.0" x 4.5" x 1" H) is plated stamped steel, with 2x 10' stainless steel cable support.

## **METAL FINISH**

Canopy, linear fixture and glass retainer hardware shall be finished in Bronze, Polished Nickel or Satin Nickel.

## MOUNTING

Installs directly to a 4" octagonal ceiling box. Suitable for sloped ceilings, when not using cord sleeves.

## LABELS

UL or ETL Listed. Suitable for Damp Locations (interior use only).







#### For ordering information, see next page

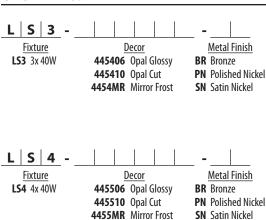
All dimensions provided are nominal. Allowance must be made for dimensional tolerance in handcrafted glasses.

**REV 7/10** 

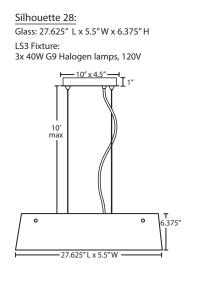


# 120V Linear Pendant: Silhouette 28 & 36

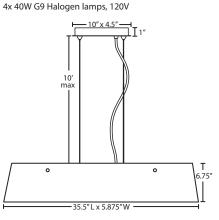
## **ORDERING:**



## **PENDANT FIXTURES:**



Silhouette 36: Glass: 35.5" L x 5.875" W x 6.75" H LS4 Fixture:





**Project Information:** 

#### ADDITIONAL CORD SLEEVES:

Each linear pendant includes two 18" metal sleeves (0.25" dia.) for optional use, to cover the cord. Additional sleeves may be ordered. Field-cuttable. **T118-SN** Satin Nickel **T118-BR** Bronze