## eurøstyle

Assembly Instructions

## **Daniel** Desk

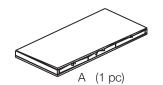


1.



3.

PLEASE NOTE: Check that you have received all components and hardware before assembling. If you are missing any parts, contact your retailer, or fax Euro Style at 415.455.8033.











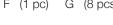














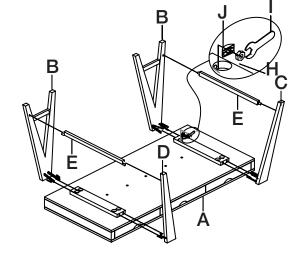


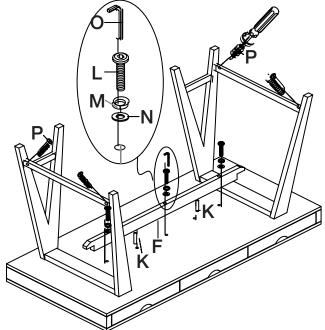




K (2 pcs) L (3 pcs) M (3 pcs) N (3 pcs) O (1 pc) P (4 pcs)

2.





During assembly, hand tighten screws only. When all screws are in place, then tighten completely.