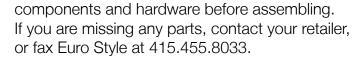
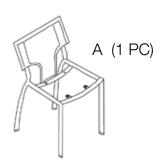
eurøstyle

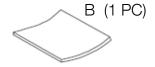
Assembly Instructions VINNIE Side Chair

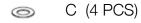


PLEASE NOTE: Check that you have received all







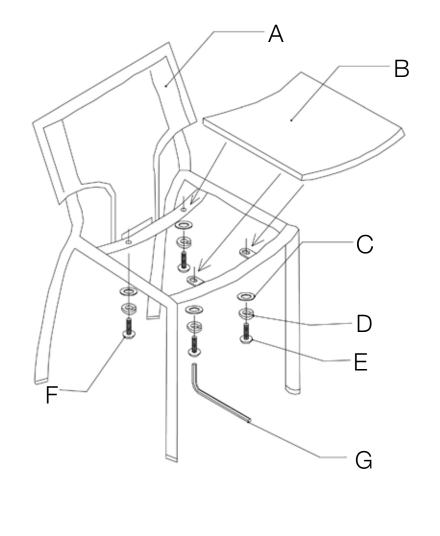




■ E (2 PCS)

■ F (2 PCS)





During assembly, hand tighten screws only. When all screws are in place, then tighten completely.