SPECIFICATION SHEET

MODULAR COLLECTION

OLD VERSION

Soft Close Wood or Frosted Glass doors

Soft Close and Full Extension drawers with Dovetail Construction

Side mount glides

WHITE WOI

MODEL: 080824-1-FINISH

080824-3-FINISH

Matching Finish throughout the Interior

Extend design with Optional 12", 15" & 18" Drawer Bank and 15" & 18" Linen Hutch

Matching Mirror, Medicine Cabinet and Wall Cabinet

All Ronbow cabinets are made of solid hardwood or hardwood plywood and meet strict CARB Standards. No particle Board or Micro-Density Fiberboard (MDF) are used.

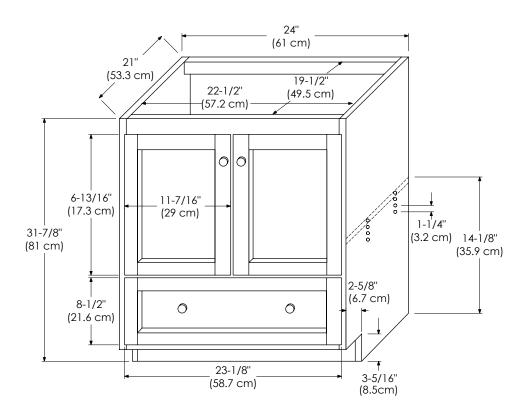
Available finishes: Available fronts: Available tops:

DARK CHERRY H01 FROSTED GLASS DOORS CERAMIC SINKTOP

WOOD DOORS STONE COUNTER

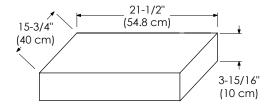
TECHSTONE™ TOP

WIDEAPPEAL™ TOP

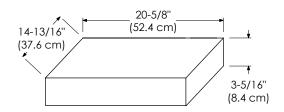


DRAWER

Exterior dimensions



Inner dimensions



SPECIFICATION SHEET

MODULAR COLLECTION
NEW VERSION

Soft Close Wood or Frosted Glass doors

Soft Close and Full Extension drawers with Dovetail construction

Undermount glides

MODEL: 080824-1-FINISH

080824-3-FINISH

Matching finish throughout the interior

Extend design with Optional 12", 15" & 18" Drawer Bank and 15" & 18" Linen Hutch

Optional Drawer Organizer

Matching Mirror, Medicine Cabinet, Overjohn Cabinet and Wall Cabinet

All Ronbow cabinets are made of solid hardwood or hardwood plywood and meet strict CARB Standards. No particle Board or Micro-Density Fiberboard (MDF) are used.

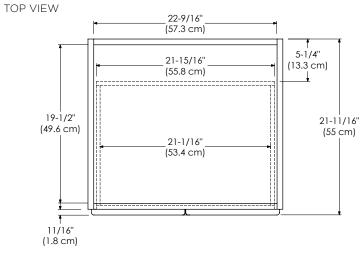
Available finishes: Available fronts: Available tops:

DARK CHERRY H01 FROSTED GLASS DOORS CERAMIC SINKTOP

WHITE W01 WOOD DOORS STONE COUNTER

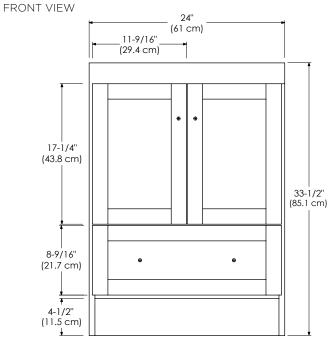
TECHSTONE™ TOP

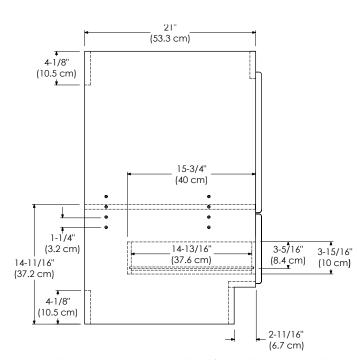
WIDEAPPEAL™ TOP





SIDE VIEW





MODEL: 080830-1-FINISH SPECIFICATION SHEET 080830-3-FINISH

MODULAR COLLECTION

OLD VERSION

Soft Close Wood or Frosted Glass doors

Soft Close and Full Extension drawers with Dovetail Construction

Side mount glides

WHITE WO1

Matching Finish throughout the Interior

Extend design with Optional 12", 15" & 18" Drawer Bank and 15" & 18" Linen Hutch

Matching Mirror, Medicine Cabinet and Wall Cabinet

All Ronbow cabinets are made of solid hardwood or hardwood plywood and meet strict CARB Standards. No particle Board or Micro-Density Fiberboard (MDF) are used.

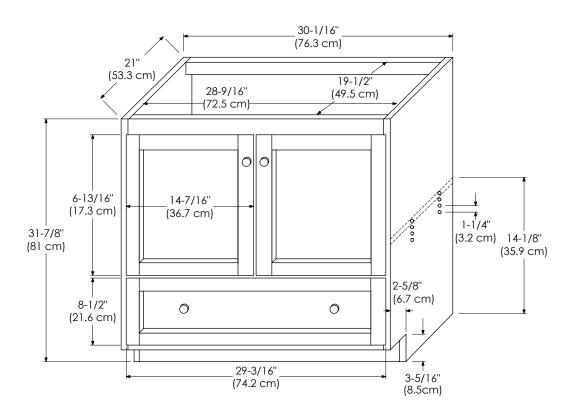
Available finishes: Available fronts: Available tops:

DARK CHERRY HO1 FROSTED GLASS DOORS CERAMIC SINKTOP

WOOD DOORS STONE COUNTER

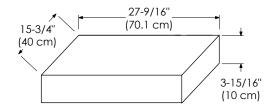
TECHSTONE™ TOP

WIDEAPPEAL™ TOP

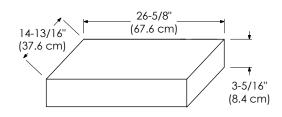


DRAWER

Exterior dimensions



Inner dimensions



SPECIFICATION SHEET

MODULAR COLLECTION
NEW VERSION

Soft Close Wood or Frosted Glass doors

Soft Close and Full Extension drawers with Dovetail construction

Undermount glides

MODEL: 080830-1-FINISH

080830-3-FINISH

Matching finish throughout the interior

Extend design with Optional 12", 15" & 18" Drawer Bank and 15" & 18" Linen Hutch

Optional Drawer Organizer

Matching Mirror, Medicine Cabinet, Overjohn Cabinet and Wall Cabinet

All Ronbow cabinets are made of solid hardwood or hardwood plywood and meet strict CARB Standards. No particle Board or Micro-Density Fiberboard (MDF) are used.

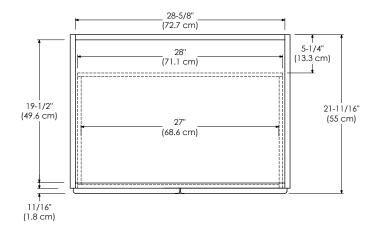
Available finishes: Available fronts: Available tops:

DARK CHERRY H01 FROSTED GLASS DOORS CERAMIC SINKTOP

WHITE W01 WOOD DOORS STONE COUNTER

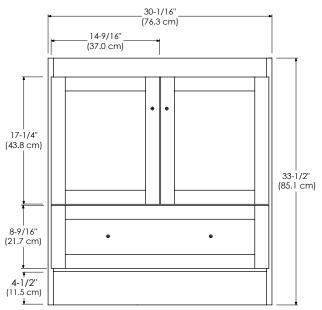
TECHSTONE™ TOP

TOP VIEW



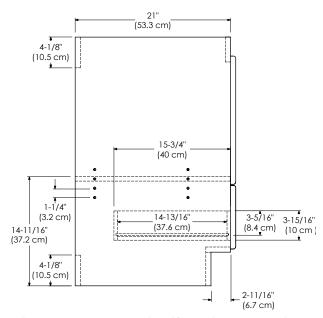


FRONT VIEW



SIDE VIEW

WIDEAPPEAL™ TOP



MODEL: 081930-1L-FINISH 081930-1R-FINISH 081930-3L-FINISH 081930-3R-FINISH

SPECIFICATION SHEET

MODULAR COLLECTION

OLD VERSION

Soft Close Wood or Frosted Glass doors

Soft Close and Full Extension drawers with Dovetail Construction

Under mount glides

Matching Finish throughout the Interior

Extend design with Optional 12", 15" & 18" Drawer Bank and 15" & 18" Linen Hutch

Matching Mirror, Medicine Cabinet and Wall Cabinet

All Ronbow cabinets are made of solid hardwood or hardwood plywood and meet strict CARB Standards.

No particle Board or Micro-Density Fiberboard (MDF) are used.

Available finishes: Available fronts:

FROSTED GLASS DOORS ON LEFT

WHITE W01 FROSTED GLASS DOORS ON RIGHT

WOOD DOORS ON LEFT

WOOD DOORS ON RIGHT

Available tops:

CERAMIC SINKTOP

STONE COUNTER

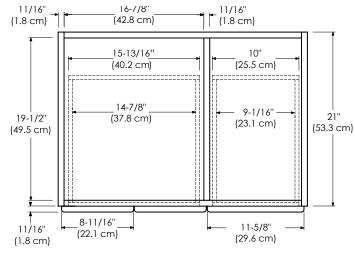
TECHSTONE™ TOP

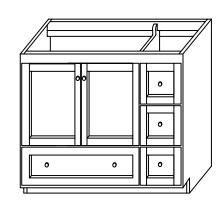
WIDEAPPEAL™ TOP

Shown as left (L)

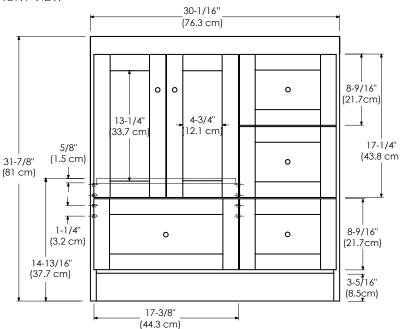
DARK CHERRY H01

TOP VIEW

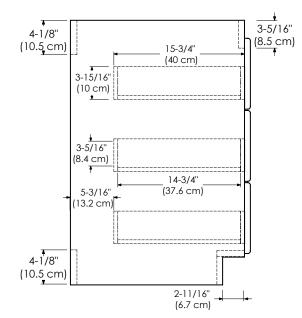








SIDE VIEW



The shaker vanity will transition to new specs. Please contact Ronbow customer service for more information.

MODEL: 081930-1L-FINISH 081930-1R-FINISH 081930-3L-FINISH 081930-3R-FINISH

SPECIFICATION SHEET

MODULAR COLLECTION

NEW VERSION

Soft Close Wood or Frosted Glass doors

Soft Close and Full Extension drawers with Dovetail Construction

Undermount glides

Matching Finish throughout the Interior

Extend design with Optional 12", 15" & 18" Drawer Bank and 15" & 18" Linen Hutch

Matching Mirror, Medicine Cabinet and Wall Cabinet

All Ronbow cabinets are made of solid hardwood or hardwood plywood and meet strict CARB Standards. No particle Board or Micro-Density Fiberboard (MDF) are used.

Available finishes: Available fronts: Available tops:

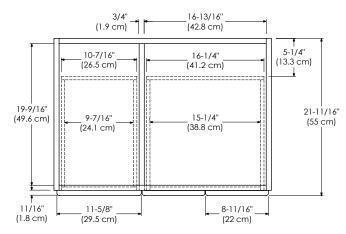
DARK CHERRY HO1 FROSTED GLASS DOORS ON LEFT CERAMIC SINKTOP
WHITE WO1 FROSTED GLASS DOORS ON RIGHT STONE COUNTER

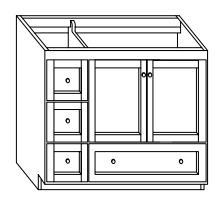
WOOD DOORS ON LEFT TECHSTONE™ TOP

WOOD DOORS ON RIGHT WIDEAPPEAL™ TOP

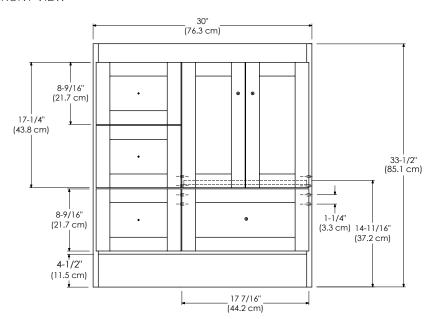
NOTE: Shown as right (R)

TOP VIEW

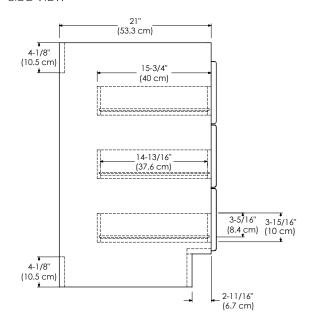




FRONT VIEW



SIDE VIEW



MODEL: 081936-1L-FINISH 081936-3L-FINISH 081936-3R-FINISH

SPECIFICATION SHEET

MODULAR COLLECTION **OLD VERSION**

Soft Close Wood or Frosted Glass doors

Soft Close and Full Extension drawers with Dovetail Construction

Under mount alides

081936-1R-FINISH

Matching Finish throughout the Interior

Extend design with Optional 12", 15" & 18" Drawer Bank and 15" & 18" Linen Hutch

Matching Mirror, Medicine Cabinet and Wall Cabinet

All Ronbow cabinets are made of solid hardwood or hardwood plywood and meet strict CARB Standards.

No particle Board or Micro-Density Fiberboard (MDF) are used.

Available finishes: Available fronts: Available tops:

DARK CHERRY H01 FROSTED GLASS DOORS ON LEFT **CERAMIC SINKTOP** WHITE WOI

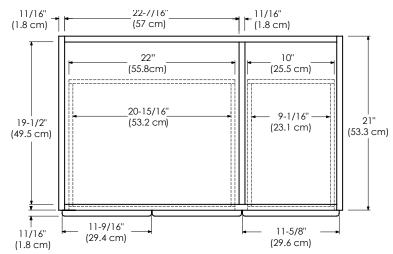
FROSTED GLASS DOORS ON RIGHT STONE COUNTER

WOOD DOORS ON LEFT TECHSTONE™ TOP

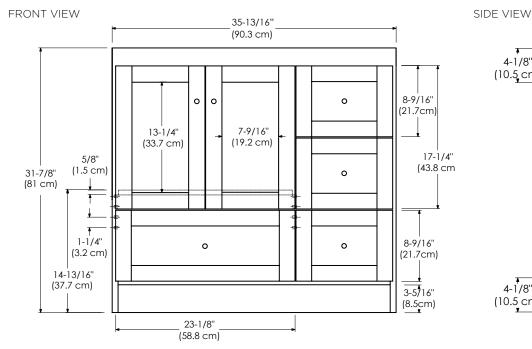
WOOD DOORS ON RIGHT WIDEAPPEAL™ TOP

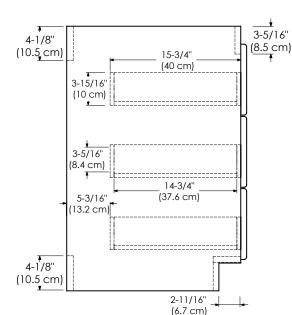
Shown as left (L)

TOP VIEW









The shaker vanity will transition to new specs. Please contact Ronbow customer service for more information.

MODEL: 081936-1L-FINISH 081936-1R-FINISH 081936-3L-FINISH 081936-3R-FINISH SPECIFICATION SHEET

MODULAR COLLECTION

NEW VERSION

Soft Close Wood or Frosted Glass doors

Soft Close and Full Extension drawers with Dovetail Construction

Undermount glides

Matching Finish throughout the Interior

Extend design with Optional 12", 15" & 18" Drawer Bank and 15" & 18" Linen Hutch

Matching Mirror, Medicine Cabinet and Wall Cabinet

All Ronbow cabinets are made of solid hardwood or hardwood plywood and meet strict CARB Standards.

No particle Board or Micro-Density Fiberboard (MDF) are used.

Available finishes: Available fronts: Available tops:

DARK CHERRY H01 FROSTED GLASS DOORS ON LEFT CERAMIC SINKTOP

FROSTED GLASS DOORS ON RIGHT STONE COUNTER

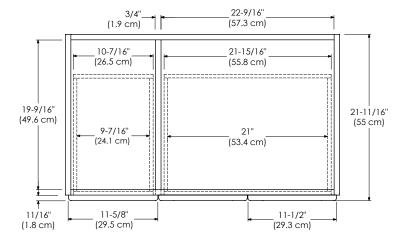
WOOD DOORS ON LEFT TECHSTONE™ TOP

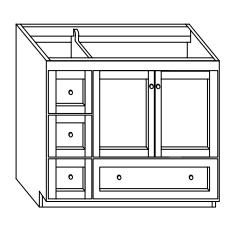
WOOD DOORS ON RIGHT WIDEAPPEAL™ TOP

NOTE: Shown as right (R)

TOP VIEW

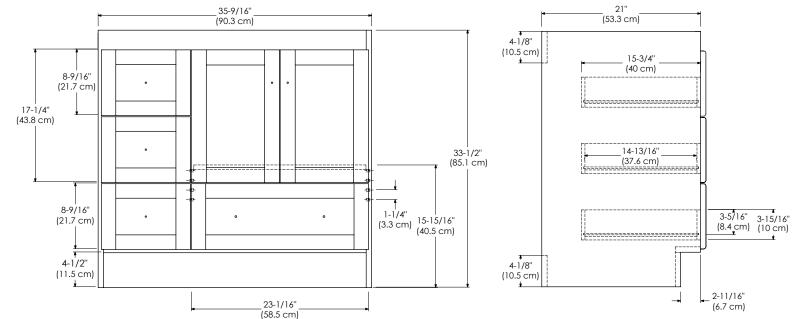
WHITE WO1





FRONT VIEW

SIDE VIEW



MODULAR COLLECTION

OLD VERSION

Soft Close Wood or Frosted Glass doors

Soft Close and Full Extension drawers with Dovetail construction

Under mount glides

MODEL: 081948-1-FINISH

081948-3-FINISH

Matching finish throughout the interior

Extend design with Optional 12", 15" & 18" Drawer Bank and 15" & 18" Linen Hutch

Optional Drawer Organizer

Matching Mirror, Medicine Cabinet, Overjohn Cabinet and Wall Cabinet

All Ronbow cabinets are made of solid hardwood or hardwood plywood and meet strict CARB Standards. No particle Board or Micro-Density Fiberboard (MDF) are used.

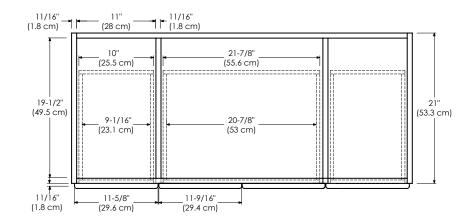
Available finishes: Available fronts: Available tops:

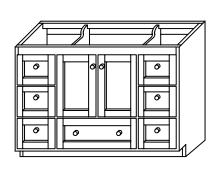
DARK CHERRY H01 FROSTED GLASS DOORS CERAMIC SINKTOP

WHITE W01 WOOD DOORS STONE COUNTER

TECHSTONE™ TOP

TOP VIEW





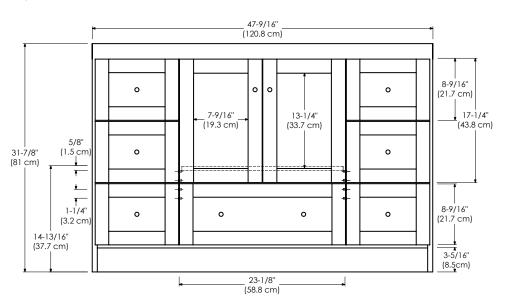
SIDE VIEW

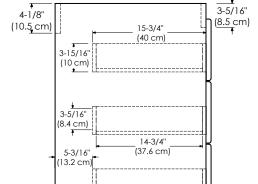
4-1/8"

(10.5 cm)

WIDEAPPEAL™ TOP

FRONT VIEW





2-11/16"

The shaker vanity will transition to new specs. Please contact Ronbow customer service for more information.

MODEL: 081948-1-FINISH SPECIFICATION SHEET 081948-3-FINISH

MODULAR COLLECTION
NEW VERSION

Soft Close Wood or Frosted Glass doors

Soft Close and Full Extension drawers with Dovetail construction

Undermount glides

Matching finish throughout the interior

Extend design with Optional 12", 15" & 18" Drawer Bank and 15" & 18" Linen Hutch

Optional Drawer Organizer

Matching Mirror, Medicine Cabinet, Overjohn Cabinet and Wall Cabinet

All Ronbow cabinets are made of solid hardwood or hardwood plywood and meet strict CARB Standards. No particle Board or Micro-Density Fiberboard (MDF) are used.

Available finishes: Available fronts: Available tops:

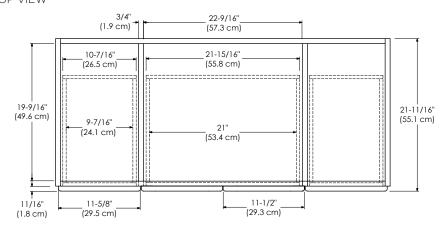
DARK CHERRY H01 FROSTED GLASS DOORS CERAMIC SINKTOP

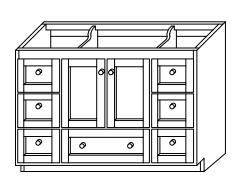
WHITE WO1 WOOD DOORS STONE COUNTER

TECHSTONE™ TOP

WIDEAPPEAL™ TOP

TOP VIEW





FRONT VIEW SIDE VIEW

