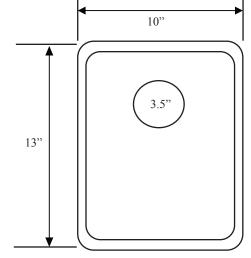
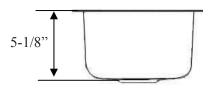


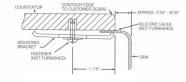
Product Specification/Cut Sheet 13200.xxx - Rectangle Bar Sink







The following guideline provides the only type of installation recommended by Opella, LLC.



Rectangle Bar Sink

Opella Model # 13200.xxx

Lenght: 13"Width: 10"Depth: 5-1/8"

• 18/8.5 Stainless Steel

• 3-1/2" Drain Opening

• Undermount or Drop-In

DIMENSIONS

Length: 13"Width: 10Denth: 5 1/9

• Depth: 5-1/8"

CARE AND CLEANING:

Care should be given to the cleaning of this product. While its finish is extremely durable, it can be damaged by harsh abrasives or polish. To clean, simply wipe gently with a damp cloth and blot dry with a soft towel.

NOTE: Dimensions may vary +/-1/2" and are subject to change or cancellation.

Primary dimensions are provided in Imperial measurements, transposition to millimeters is the sole responsibility of the installer. Dimensions for Location of Supply are Suggested.

Opella, LLC assumes no responsibility or liabili ty for local or state regulations which deviate from national standards. It shall be the responsibility of the installer to comply with local codes and standards prior to installation of any Opella product.