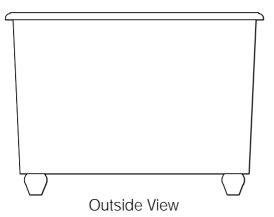
Assembly Instructions

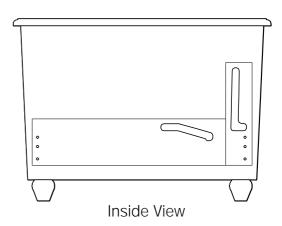
RATTAN FUTON ARMS MAGNOLIA ARM

See below for Preparation of arms for assembly.

N&D1001

1 One pair of Rattan Futon Arms

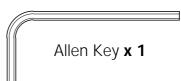




2 Hardware in this box



20mm Bolts **x 12**



for Instructions for Rattan Futon Body assembly, are packed in the Body box.

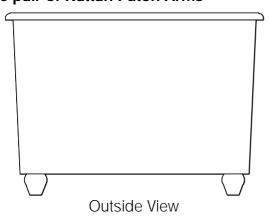
Page 1 of 1

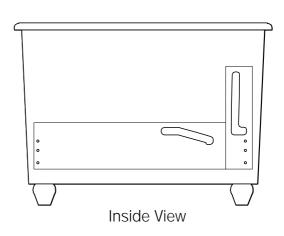
Assembly Instructions

RATTAN FUTON ARMS MAGNOLIA ARM

See below for Preparation of arms for assembly.

1 One pair of Rattan Futon Arms

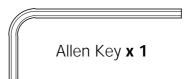




2 Hardware in this box



20mm Bolts **x 12**



f Instructions for Rattan Futon Body assembly, are packed in the Body box.