1.0



#### **PENDANTS**

#### **GENERAL PRODUCT INFORMATION:**



This product is suitable for damp locations.

This product can be dimmed with a low-voltage electronic dimmer.

### **CAUTION - RISK OF FIRE**

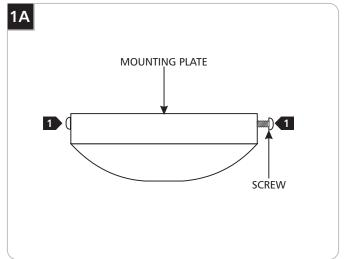
This product must be installed in accordance with the applicable installation code by a person familiar with the construction and operation of the product and the hazards involved.

Use minimum 90°c supply conductors.

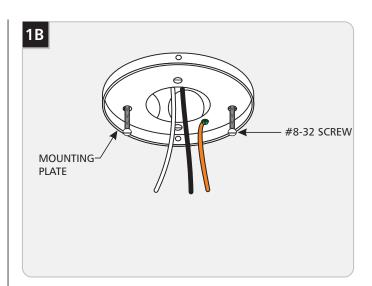
**NOTE:** This canopy may be installed to sloped ceilings with **MAX 45°** tilt.



# **Install the Mounting Plate**

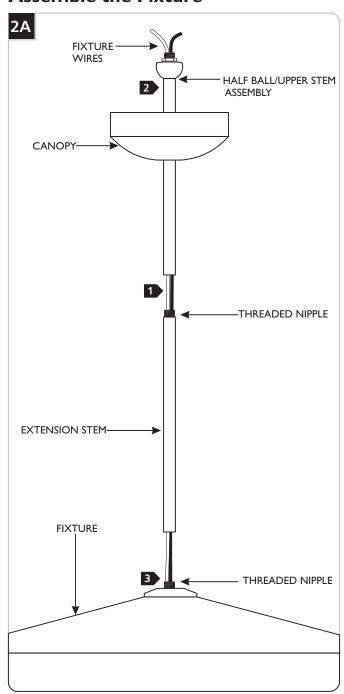


1 Separate the mounting plate from the canopy by removing the two screws.



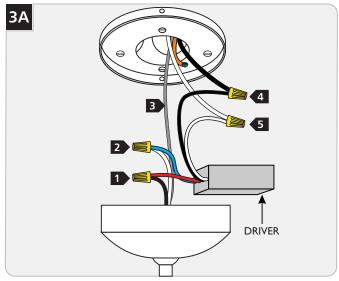
2 Secure the mounting plate to the electrical box with the two #8-32 screws provided.

## Assemble the Fixture

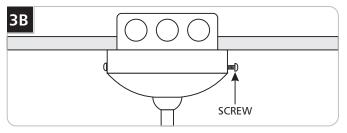


- Determine the wanted length of the fixture and, if necessary, screw the half ball/upper stem assembly onto the threaded nipple on the stem(s).
- Feed the stem(s) through the canopy so that the half ball stem rests inside.
- Feed the fixture wires through the stem(s) and tighten completely to the threaded nipple on the fixture.

# Install the Fixture



- 1 Connect the red driver wire to one of the insulated pendant wires.
- Connect the blue driver wire to the other insulated pendant wire.
- Connect the fixture to a suitable ground in accordance with local electrical codes.
- 4 Connect the black driver wire to the hot power line wire with a wire nut.
- 5 Connect the white driver wire to the neutral power line wire with a wire nut.



- 6 Properly place the driver, all wires, and wire nut connections inside the canopy.
- 7 Align the canopy holes with the mounting plate holes and secure the canopy in place by tightening the two screws.

## SAVE THESE INSTRUCTIONS!



7400 Linder Ave, Skokie, IL 60077 847.410.4400

#### www.techlighting.com

© 2014 Tech Lighting, L.L.C. All rights reserved. The "Tech Lighting" graphic is a registered trademark of Tech Lighting, L.L.C. Tech Lighting reserves the right to change specifications for product improvements without notification.

A Generation Brands Company