
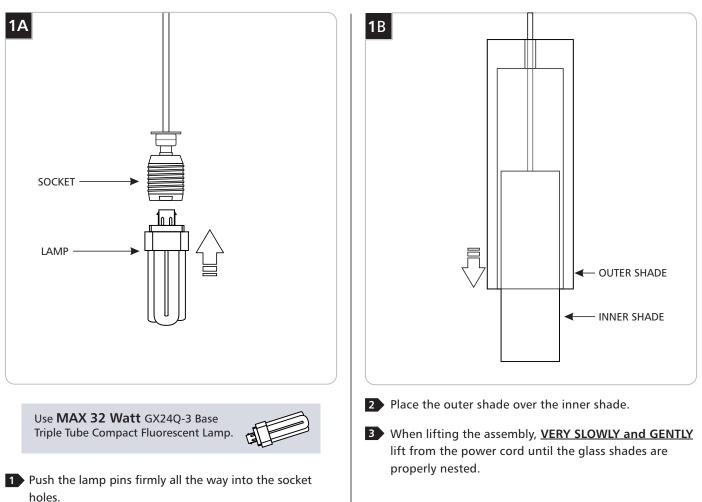
## Jayden Grande Pendant (Compact Fluorescent)

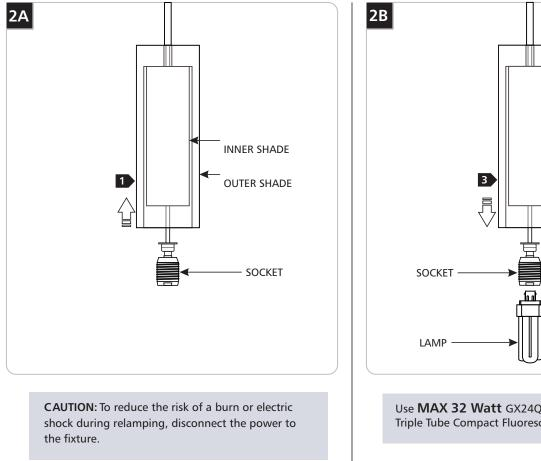
700TDJDN -CF 1.0



#### Assemble the Fixture



### **Installing the Lamp**



1 Gently lift both the inner and outer shade up to expose the socket.

# Use MAX 32 Watt GX24Q-3 Base Triple Tube Compact Fluorescent Lamp. 2 Pull out the old lamp and push the new lamp pins firmly all the way into the socket holes.

3 Gently lower both shades back on top of the socket assembly.

#### **SAVE THESE INSTRUCTIONS!**



© 2011 Tech Lighting, L.L.C. All rights reserved. The "Tech Lighting" graphic is a registered trademark of Tech Lighting, L.L.C. Tech Lighting reserves the right to change specifications for product improvements without notification. A Generation Brands Company