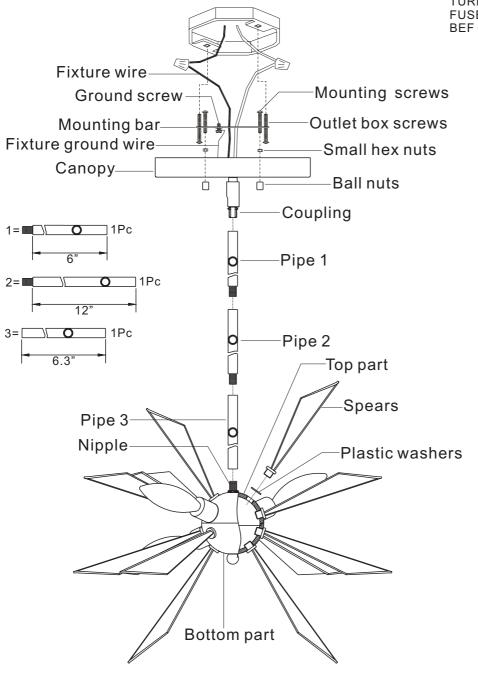


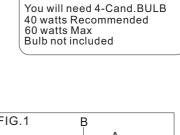
95 Cantiague Rock Road, Westbury NY 11590 ph:516.931.9090 fax:516.931.1254 info@crystorama.com www.crystorama.com

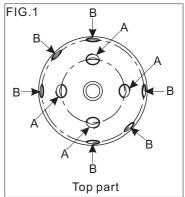
MODEL#: 1525-MC ASSEMBLY AND DRESSING INSTRUCTIONS

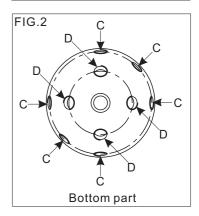
IMPORTANT

TURN OFF THE POWER AT THE MAIN FUSE OR CIRCUIT BREAKER BOX BEF ORE STARTING INSTALLATION

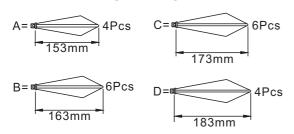








SPEARS



INSTALL SPEARS

Install the top part according to the fig.1.

Install the bottom part according to the fig.2.