

FUNCTION. DESIGN. QUALITY.



Trims and Profiles for Ceramic Tile and Stone

Featured Products 2010

Floor Covering Edge Protectors for Walls and Floors

Blanke • Edge Protector Trim of Extruded Metal or PVC



Blanke • Edge Protector Trim of Extruded Metal or PVC Regular or Bend-Ease (metal only). Brass, aluminum or colored PVC.

Blanke • Quarter Circle Tile Trim



Chrome plated brass, brass, stainless steel, aluminum or PVC.

Blanke • Triangular Tile Trim



Chrome plated brass, brass, aluminum or PVC.

Blanke • CUBELINE



Blanke•CUBELINE is a sleek new tile edge protector featuring a symmetrical "cube" shape that complements popular contemporary tile and stone designs. Available in aluminum and stainless steel.

Blanke • Floor Accent Profile



Brass, chrome-plated brass, stainless steel and aluminum. Also available in bendable version "Bend-Ease".

Blanke • Sill Profile



The Blanke•Sill Profile of stainless steel is specifically designed to cover the tiled edge of stairs and countertops where there is a build-up of exposed substrate and underlayment.

Blanke • DECOLINE



Decorative wall profile. Brass, aluminum or stainless steel.

Blanke • Corner Protection Profile



Corner protection with impact resistant stainless steel angles. Stainless Steel.

Blanke • Corner Angle



Impact resistant self-adhesive stainless steel corner guard for application to already installed tile.



This corner angle has bevelled edges that taper into the tile providing low impact edges and a visually pleasing fininsh. Stainless

Transition and Renovation Profiles

Blanke • Adjustable Transition Profile



Smooth transition of heights up to 1/2". Aluminum.

Blanke • Self-Adhesive Transition Profile



Convenient post installation transition strip from tile to other flooring types including wood, vinyl, and carpet. Available in stainless steel and polished brass.

Blanke® T-Transition Profile (Joint Cover)



Smooth attractive transition between flooring surfaces of the same height where a movement joint is required. Brass or aluminum.

Blanke • Reducer Trim



Smooth transition between flooring surfaces of different heights. Ideal transition from tile to carpet or vinyl. Brass, stainless steel or anodized aluminum

Blanke • Carpet Trim



Designed to protect tile edge along soft carpet and prevent carpet edge from unraveling. Available in brass, stainless steel and anodized aluminum.

Blanke • DRIVE



Smooth transition profile from tile to concrete. Perfect in use in high traffic load situations. Anodized aluminum.





Blanke•CoveCover is an innovative, durable and attractive profile, which is especially designed for interior baseboard applications. Aluminum.

> For more information, please refer to the 2010 Blanke Product Catalog.

Balcony and Terrace Profiles

Blanke • BALCONY-Gutter Quarter Circle Trim



Protects edge of tile, underlayment and exposed balcony and terrace substrate. Ideal for use with Blanke•ULTRA DRAIN.

Blanke® BALCONY-Gutter Edge Protector




Balcony edge profile with substrate cover and drain guard for use in thinset applications.

Blanke • Gravel Deck Edge



Balcony edge cover with drainage holes for gravel and screed systems.

Blanke® BALCONY-Edge Protector / PRO



Blanke • BALCONY-Edge Protector protects substrate edges under tile surfaces on balconies and terraces.

Blanke•BALCONY-Edge Protector PRO protects tile edges and exposed substrates on balconies and terraces. For use in thinset applications.



Expansion Joints and Screed Accessories



Newly-designed plastic expansion joint profile with no visible support legs and low gloss finish that more closely resembles actual grout joints.



For commercial and heavy load applications; Interior or exterior.



For residential and light commercial applications; Interior or exterior.



Newly-designed expansion joint for corner zones with a one-sided (horizontal) opening to insert ceramic tiles.



Mudbed expansion joints. Available in heights of $1 \frac{3}{16} - 2 \frac{3}{8}$ ".



Mudbed and paver expansion joints for sawcut insertions.



Innovative dowel to eliminate vertical movement along expansion joint and cracks in concrete PVC coated stainless steel.



Eliminate mildewed caulk joints. Available in 3 colors.

Stair and Anti-Skid Profiles



Aluminum/ PVC-profile for step protection and safety, available in 4 colors.



Durable, safe and attractive stair nose trim available in heights of $\frac{5}{16}$ ".



Stair nosing of aluminum, brass, chrome-plated brass and stainless steel for designer accents at an affordable price.




Contemporary styled stainless steel stair nosing in heights of $^{5}/_{16}$ ", $^{3}/_{8}$ " and $^{1}/_{2}$ ".




Waterproofing and Multifunctional Underlayment Systems



Waterproofing fabric that can be applied to substrates on walls and floors.











Blanke • AQUA SHIELD Shower System

A complete, easy to install WATERPROOFING SYSTEM for maintenance-free tiled showers.







- A Blanke•AQUA SHIELD S Roll 125
- B Blanke•AQUA SHIELD S Seal Tape 12.5
- **C** Blanke•AQUA SHIELD Grate
- D Blanke•AQUA SHIELD Drain
- E Blanke•AQUA SHIELD S Pan Cover
- F Blanke•AQUA SHIELD Pan
- G Blanke•AQUA SHIELD S Corners



Uncoupling system that reduces deflection in wood substrates and offers higher compressive strength than plastic rolls.



Thinset applied drain mat and crack isolation system for balconies and terraces. Prevents damage to tile from moisture accumulation and reduces efflorescence.



Mudbed applied drain mat that helps prevents damage caused by moisture accumulation in exterior applications.



Tear proof, thin, rolled uncoupling underlayment reinforced by a fiberglass mesh layer woven into fabric that provides crack isolation properties and requires less thinset than other rolled uncoupling products.

For more information on Blanke underlayment products, please refer to Product Data Sheets and Installation Instructions found on www.blankecorp.com.



FUNCTION. DESIGN. QUALITY.





Blanke Corporation

3631 Clearview Parkway • Atlanta, Georgia 30340

Phone 770 - 936 - 9211 800 - 787 - 5055 Fax 770 - 936 - 9511

E-Mail customerservice@blankecorp.com

Internet www.blankecorp.com