## FRIGIDAIRE



# Home Comfort

FRA12EHT2



## Signature Features

## **Effortless™ Temperature** Control

Our air conditioners maintain the preset room temperature, so you will remain comfortable at all times.

### **Supplemental Heat Only**

Our versatile unit offers a supplemental heating capability, providing you with an additional heat source when needed.

### Ready-Select® Controls

Easily select options with the touch of a button.

#### **Remote Control**

Allows you to precisely control the temperature and fan speed from across the room.

# Through-The-Wall Air Conditioner/Heater

#### **Product Dimensions**

 Height
 14-1/2"

 Width
 24"

 Depth
 20-1/2"

#### More Easy-To-Use Features

#### Effortless™ Clean Filter

Our antibacterial filter reduces bacteria, room odors and other airborne particles for a cool, comfortable environment.

#### Multi-Speed Fan

Features three different fan speeds, for more cooling flexibility.

#### Sleep Mode

Quiet operation keeps you cool without keeping you awake. Plus, Sleep Mode gradually increases room temperature after being activated.

#### **Quickly Cools**

Quickly cool a room on hot days.

#### **Comfort Control Design**

Easily control the direction of your cool air, wherever your unit is.

#### **Effortless™ Restart**

Automatically resumes operating at its previous settings when power is restored to your unit.

#### Clean Filter Alert

Notifies you when your filter needs to be cleaned.

#### **Power Cord**

Comes with an extra long three-prong cord that makes extension cords unnecessary.

#### 24-Hour On/Off Timer

Keep things cool on your schedule.

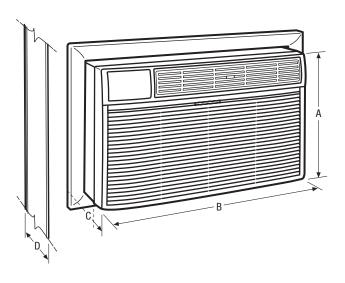
Performance	BTUs
Cool	12,000/11,700
Heat	10,600/8,600

## **FRIGIDAIRE**

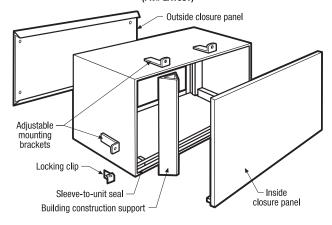
Performance		
BTU (Cool)	12,000/11,700	
BTU (Heat)	10,600/8,600	
Dehumidification (Pints/Hour)	3.5 640 9.0	
Cool Area (Sq. Ft.)		
Energy Efficiency Ratio		
Electrical	3.0	
Volts	230/208	
Amps (Cool)	6.0/6.6	
Amps (Heat)	15.0/13.9	
Watts (Cool)	1,335/1,300	
Watts (Heat)	3,450/2,800	
Length of Power Cord	6'	
Plug Type (NEMA)	LCDI (6-20P)	
Features		
Electronic Controls	Ready-Select® Controls	
Fan Speeds (Cool/Fan/Heat)	3/3/3	
Low Voltage Start-Up	Yes	
Auto Cool Function	Yes	
Energy Save	Yes	
Sleep Mode	Yes	
Filter Check	Yes	
24-Hour On/Off Timer	Yes	
Clean Air Ionizer		
Remote Control	Full-Function with Heat	
Air CFM (High/Med/Low)	305/279/255	
Air Direction Control	4-Way	
Fresh Air/Exhaust Vent/Closed	No/No/Yes	
Filter Type	Antibacterial Mesh	
Filter Access	Slide-Out	
Slide-Out Chassis		
Warranty <sup>1</sup>	Yes	
Optional Accessories		
Through-The-Wall 18" Sleeve Kit	PN# EA108T	
Trim Kit (for larger existing sleeve)	PN# EA120T	
Architectural-Style Exterior Louvered Grille	PN# EA109T	
Certifications		
Performance	AHAM	
Specifications		
Refrigerant	R410a	
Shipping Weight (Approx.)	86 Lbs.	







# Through-The-Wall 18" Sleeve Kit (PN# EA108T)



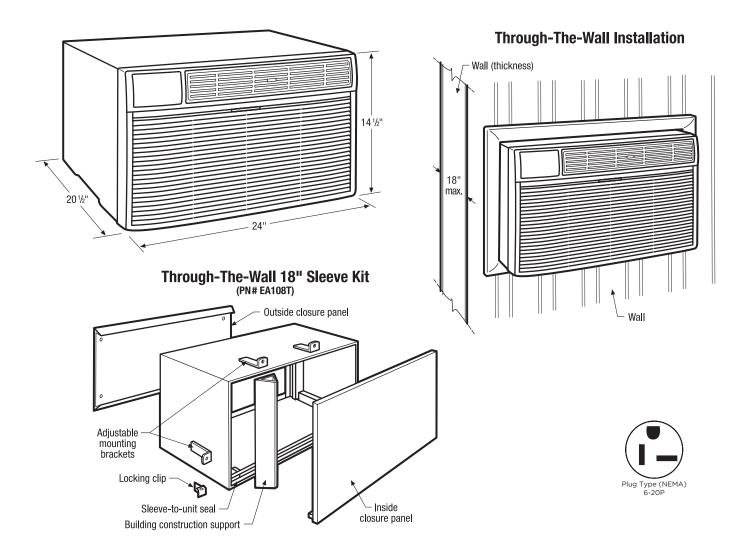
NOTE: For planning purposes only. Always consult local and national electric codes.
Refer to Product Installation Guide for detailed installation instructions on the web at frigidaire.com.



Product Dimensions	
A-Height	14-1/2"
B-Width	24"
C-Depth	20-1/2"
D - Max. Wall Thickness	18"

Height 15	
	-5/8"
Width 25	5-15/16"

Accessories information available on the web at **frigidaire.com** 



#### **Home Comfort Specifications**

- Product Shipping Weight (approx.) 86 Lbs.
- Single phase 3-wire cable, 230/208 Volt, 60 Hertz AC only electrical supply with ground required on separate circuit fused on both sides of line.
- Amps @ 230/208 Volts = (Cool) 6.0/6.6 Amps / (Heat) 15.0/13.9 Amps
- Recommended Circuit Breaker 20 Amps
- Unit equipped with 230/208V 3-wire power supply cord, NEMA plug type 6-20P, approximately 72" long.
- Unit's increased performance characteristics result from two rear intakes. For unit to operate at maximum efficiency, carefully follow complete, detailed new or replacement installation instructions provided in Product Installation Guide on web.
- Unit requires rearward slope when installation is complete, to allow condensate to drain from rear of sleeve.

#### **New Installation**

- For new installation, Frigidaire® Through-The-Wall 18" Sleeve Kit PN#EA108T available. Recommended for proper installation.
- Through-the-wall installation requires 18" maximum wall thickness.
- For energy-saving purposes, install unit in shady location, preferably a northern exposure; and do not block airflow inside with blinds, curtains or furniture; or outside with shrubs, enclosures or other buildings.

#### Replacement Installation

- When replacing existing air conditioner with new unit, refer to Product Installation Guide on web to identify existing wall-sleeve manufacturer and size compatibility. If proper installation and slope are suspect, then correct installation of Frigidaire® Through-The-Wall 18" Sleeve Kit PN # EA108T recommended.
- Use of existing wall sleeve to mount new unit requires original sleeve be in sound structural condition with rear grille that attaches securely, or rear flange that serves as stop for unit.
- Preferable installation option, for increased efficiency and possibility
  of drafts reduced, requires existing rear grille (mounted to sleeve) be
  replaced with new unit's rear air-directional louvered grille (provided
  in accessory kit, shipped with unit). Non-preferable installation option
  of directly mounting rear louvered grille to unit can be considered,
  requiring grille be mounted to unit prior to sleeve installation.
- Existing decorative exterior grille may be left in place, provided that proper air-directional rear louvered grille is installed.
- For installation into larger existing sleeve, optional Trim Kit PN# EA120T available.

Note: For planning purposes only. Refer to Product Installation Guide on the web at frigidaire.com for detailed instructions.

#### **Optional Accessories**

- Through-The-Wall 18" Sleeve Kit (PN# EA108T).
- Trim Kit (for larger existing sleeve) (PN# EA120T).
- Architectural-Style Exterior Louvered Grille (PN# EA109T).



#### FRIGIDAIRE.