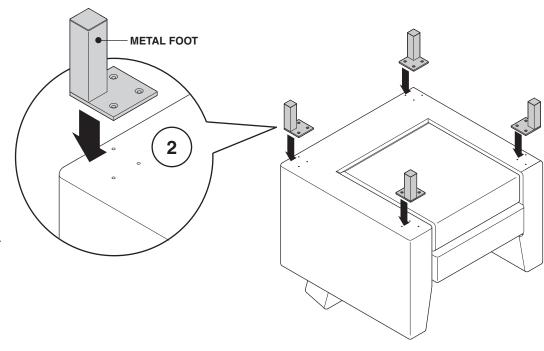
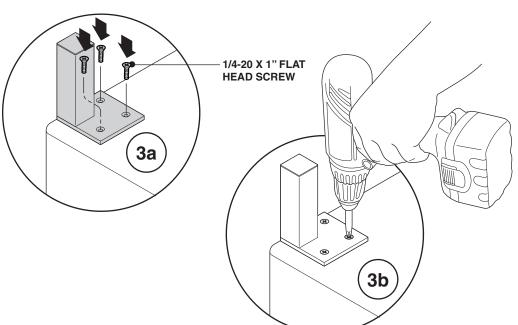
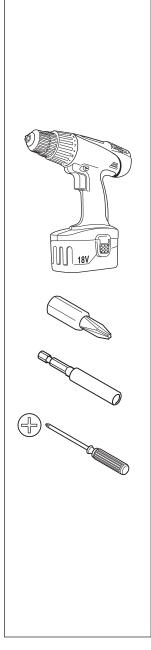
Lincoln[™] Lounge Chair Installation Instructions

Metal Foot

- **1.** Turn chair over. (Be careful not to scratch leather)
- **2.** Place metal foot onto underside of chair. Orient as shown with post leg towards corner of the chair.
- **3.** Insert three (3) 1/4-20 x 1" flat head screws through holes in foot and into holes on underside of chair (3a). Tighten screws using a phillips bit (3b).
- **4.** Repeat procedure for remaining feet.







turnstone®

© 2007 Steelcase Inc. Grand Rapids, MI 49501 U.S.A. Printed in U.S.A.

Page 1 of 2 939500272 Rev A