



COLORED-BODY PORCELAIN SIZES AVAILABLE 24"X24" - 12"X24" - 12"X12" - 3"X3" MOSAIC - 1.5"X6" MOSAIC TRIMS: BULLNOSE - COVE BASE - INSIDE CORNER - OUTSIDE CORNER FLOOR / WALL SHADE VARIATION V2 THICKNESS: 10MM

24"x24" - 12"x24" - 12"x12" - bullnose - mosaics - trims COLORED-BODY PORCELAIN



made in the USA An Italian tile made in the USA An Italian til

SILVER LAKE 12"x24" - 1093489











SOUTH SIDE 12"x24" - 1093490

TRIBECA 12"x24" - 1093491

BRIGHTON 12"x24" - 1093488

SOHO 12"x24" - 1093486

MIDTOWN 12"x24" - 1093487

CHELSEA 12"x24" - 1093485




FLORIM LANDSCAPE

SUGGESTED INSTALLATIONS


made in the USA An Italian tile made in the USA An Italian til



24"x24" - 12"x24" - 12"x12" - bullnose - mosaics - trims COLORED-BODY PORCELAIN

















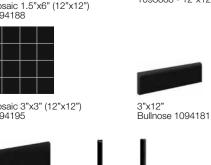


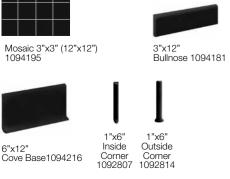













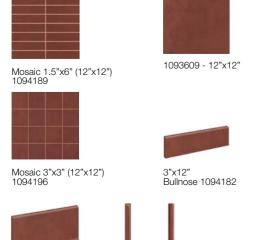









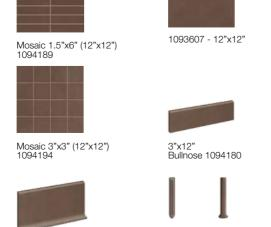













Corner







LOR SPECIFICATIONS AND SIZES AVAILABLE							
Nominal Size	SILVER LAKE	SOUTH SIDE	TRIBECA	BRIGHTON	SOH0	MIDTOWN	CHELSE
24"x24"+	1093618	1093619	1093620	1093617	1093615	1093616	109361
12"x24"+	1093489	1093490	1093491	1093488	1093486	1093487	109348
12"x12"	1093611	1093612	1093613	1093610	1093608	1093609	109360
3"x3" Mosaic (12"x12")	1094198	1094199	1094200	1094197	1094195	1094196	109419
1.5"x6" Linear Brick	1094191	1094192	1094193	1094190	1094188	1094189	109418
3"x12" Bullnose	1094184	1094185	1094186	1094183	1094181	1094182	109418
6"x12" Cove Base	1094203	1094204	1094205	1094215	1094216	1094202	109420
1"x6" Inside Corner	1092803	1092804	1092805	1092806	1092807	1092808	109280
1"x6" Outside Corner	1092810	1092811	1092812	1092813	1092814	1092815	109281

PACKAGING						
NOMINAL SIZE	METRIC (CM)	THICKNESS (CM)	PIECES PER BOX	SQ. FT PER BOX	WEIGHT PER BOX	BOXES PER PALLET
24"x24"	60x60	11 mm	3	12	55 lbs.	30
12"x24"	30x60	10 mm	6	12	54 lbs	48
12"x12"	30x30	10 mm	14	14	58.1 lbs.	40
3"x3" Mosaic (12"x12")	30x30	10 mm	10	10	40.6 lbs.	45
1.5"x6" Linear Brick	30x30	10 mm	10	10	40.6 lbs.	45
3"x12" Bullnose	7.5x30	10 mm	12	3	12 lbs	168
6"x12" Cove Base	15x30	8 mm	10	-	17.5 lbs	-
1"x6" Inside Corner	2.5x15	8 mm	4	-	1 lbs	-
1"x6" Outside Corner	2.5x15	8 mm	4	-	1 lbs	-


ALL OTHER SIZES WILL BE PACKAGED AS ORDERED.
PLEASE CONTACT FLORIM CUSTOMER SERVICE AT 877-FLORIM1 FOR PACKAGING INFORMATION.

◆ MINIMUM GROUT SIZE RECOMMENDED = 5 MM (OR APPROX. 3/16" IF STAGGERED TILE PLACEMENT, WE RECOMMEND USING A 30% OFFSET. IF SPECIFIED BRICK PATTERN WITH 1/2 PATTERN MANDATORY, A BIGGER GROUT IS RECOMMENDED TO HIDE IMPERFECTIONS OF INSTALLATION (MINIMUM 1/4").

Surface Abrasion	PEI	IV - III	ASTM C1027
Water Absorption		< 0.5%	ASTM C373
Chemical Resistance		CLASS A	ASTM 650
Coefficient of Friction	(Dry)	< 0.7 ◆	ASTM C1028
	(Wet)	0.6 ◆	ASTM C1028
Stain Resistance		CLASS A	ASTM C1378
Breaking Strength		<400	ASTM C648
Resistance to Freeze		RESISTANT	ASTM C1026
Scratch Hardness		≥ 6	MOHS

ALL FLORIM USA PRODUCTS MEET OR EXCEED ALL STANDARDS IN ANSI A137.1.

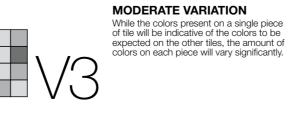
◆ DUE TO THE INHERENT NATURE OF FIRED PORCELAIN TILE, IT IS IMPORTANT TO NOTE THAT THE COEFFICENT OF FRICTION MAY VARY WITHIN AND




UNIFORM APPEARANCE Differences among pieces from the same production run are minimal.



SLIGHT VARIATION Clearly distinguishable differences in texture and/or pattern with similar colors.





Random color differences from tile to tile so that one tile may have totally different colors from that on other tiles. Thus, the final installation will be unique.

SUBSTANTIAL VARIATION

CONSUMERS SHOULD LOOK AT MULTIPLE PIECES OF TILE TO REALIZE THE FULL COLOR SPECTRUM OF THIS PRODUCT

WHY PORCELAIN?

There are many reasons to choose impervious porcelain tile over other floor coverings. It offers the largest array of design options and holds its value the longest.

In a comparison between the many different flooring options, porcelain tile offers one of the most durable and least expensive options over the lifespan of the building.

Benefits of Porcelain Tile

- Impervious to water
- Easy to maintain Variety of design options
- Environmentally friendly
- Resistant to germs and bac-
- Fade resistant
- Fire resistant
- Durable best long-term value vs. other floor coveings

HOW TO MAINTAIN YOUR PORCELAIN TILE

 Sweep or vacuum regularly. Wash with a household cleaner and hot water then rinse with clean water (do

not use wax, oil-based, or abrasive cleaners).

Find more care, maintenance, and installation tips at www.florim.com

Colors Shown in this brochure may vary from actual product. Final selection should be made from actual product samples.













