www.dexpress.com DIMENSION EXPRESS Fax on Demand (775) 833-3600

This Data Sheet Includes Information On

Marvel

Product Model Number (s):

Clear Ice Maachine: 30iM-BB-O and 30iM-WW-O

Dimensions (Actual Size)

Overall depth NOT including

panel or handle: 22 5/8"

Depth not including door: 21 1/4"

Height at full leg adjustment: 35"

Height at 0" leg adjustment: 34 1/4"

Height without legs installed: 34 1/4"

Width: 14 7/8"

Toe Kick height: 3 3/4"

Floor to top of grille: 8"

Door swing at 90°: 16 3/8"

Recommended opening width: 15"

Recommended opening depth: 24"

Recommended opening height: 34 1/2"

Additional Information

- Electrical requirements: 120 volts, 3 amps running max. 15 amp circuit required.
- Locate a 3-prong grounded receptacle in one of three locations: 1) On the wall in the adjacent cabinet opening. 2) Flush on the back wall of the refrigerator opening (add 1" to the overall depth of the unit to accommodate the thickness of the plug). 3) Recessed 1" into the back wall of the refrigerator opening.
- Door is reversible in field.
- Shipping weight: 100 pounds.
- U.L. Listed.
- You need to have the following materials for proper installation: 1/4" OD copper tubing, shutoff valve and 5/8" ID rubber drain tube.
- Water supply: 1/4" OD copper tube (subject to local codes). 20-100 PSI. For water connection, allow 2" behind the unit.
- Drain : 5/8" ID rubber tube (subject to local codes) Unit must drain into a 1 1/2" ID minimum stand pipe.
- Requires custom overlay panel, see page 2.
- 30iM-BB-O : Black cabinet, black door.
- 30iM-WW-O: White cabinet, white door.

Accessories:

• Drain pump kit: P/N 42242436.

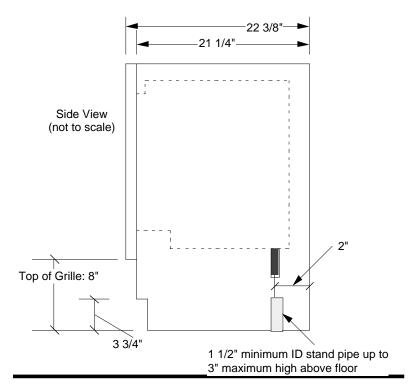
See page 2 for additional information

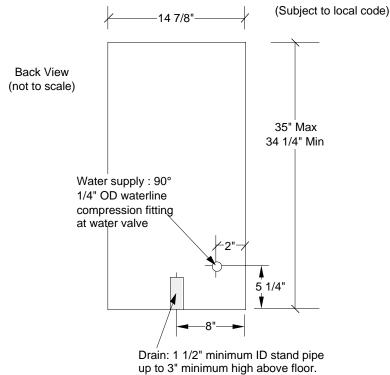
Subject to change without notice. This system is designed to be updated daily if necessary. Dimension Express is not responsible for use of superseded, voided, or outdated data sheets. Because of the difficulty or impracticability of determining actual damages, liability of Dimension Express shall not exceed \$50.00.

Copyright @ Dimension Express, 2004.









Call Dimension Express if you have any questions at (775) 833-3633
 Always refer to a current Code at a Glance or manufacturer directory

(Subject to local code)

Data Sheet codes change on the first of odd numbered months at 12:01am

www.dexpress.com DIMENSION EXPRESS Fax on Demand (775) 833-3600

Page 2

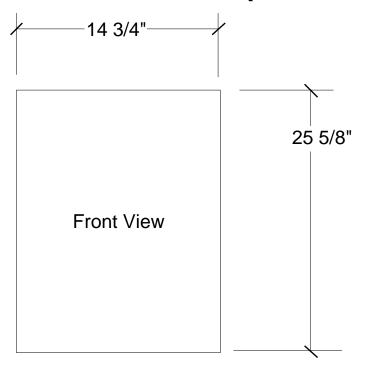
This Data Sheet Includes Information On Marvel

Product Model Number (s):

Clear Ice Maachine: 30iM-BB-O and 30iM-WW-O

Additional Information:

Custom Overlay Solid Door Dimensions (not to scale)



Min. thickness: 5/8" Max. thickness: 3/4" Max . weight: 20 lbs

Subject to change without notice. This system is designed to be updated daily if necessary. Dimension Express is not responsible for use of superseded, voided, or outdated data sheets. Because of the difficulty or impracticability of determining actual damages, liability of Dimension Express shall not exceed \$50.00. Copyright © Dimension Express, 2004.

326

NEVER reuse Data Sheets. Data Sheets are subject to change without notice. Dimension Express is a FREE service bureau and is updated daily, it makes far more sense to spend the time necessary to request new Data Sheets for each project, as opposed to the problems, time, costs, and risks associated with reusing old Data Sheets.

Call Dimension Express if you have any questions at (775) 833-3633
 Always refer to a current Code at a Glance or manufacturer directory •

Data Sheet codes change on the first of odd numbered months at 12:01am