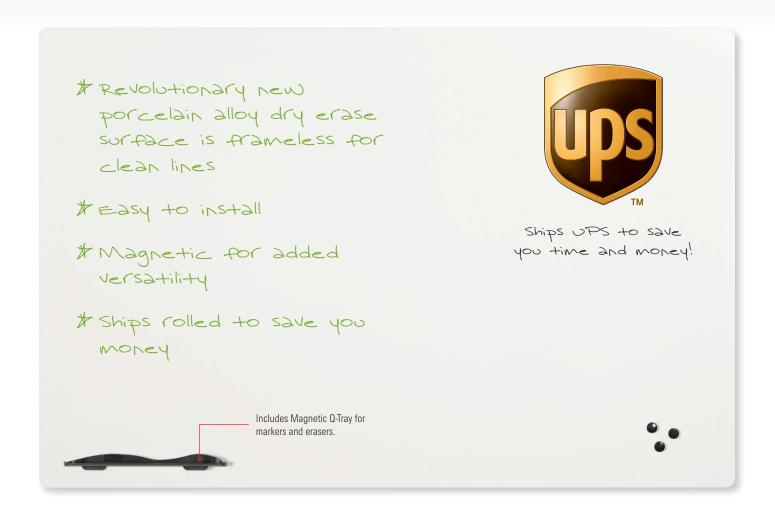
## **Elemental**


















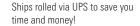


## **Elemental Frameless Dry Erase & Projection Surface**

- Think outside the frame with Elemental, the surface that does it all!
- Mounting securely as a frameless, minimalist magnetic dry erase board, Elemental is available in a gloss white or matte gray projection finish.
- Gloss white Elemental is ideal for cubicles, offices, and other personal workspaces, while the matte gray projection surface is a perfect addition for conference rooms, training rooms, or any audio/visual environment.
- Rounded corners add style and eliminate sharp corners.
- Made from porcelain coated steel alloy, Elemental is engineered with a high aluminum content for flexibility, making it ideal for curved walls or installation
- When unrolled, the lightweight surface lays flat and stays flat, and features a self adhesive backing for easy installation.
- Elemental boards larger than 2'H x 3'H ship rolled, and sizes up to 4'H x 8'W ship UPS to save you money.
- 50 year guarantee. TAA compliant.

Part No.	Dimensions	Ship Wt.
208JA-25*	1 1/2 H x 2 W	6 lbs
■ 208JB-25*	2'H x 3'W	11 lbs
208JC-25*‡	3'H x 4'W	21 lbs
208JD-25**	4'H x 4'W	28 lbs
208JG-25**	4'H x 6'W	42 lbs
■ 208JH-25**	4'H x 8'W	56 lbs
	•	
B. Elemental - Projection	Gray	
B. Elemental - Projection Part No.	Dimensions Dimensions	Ship Wt
•	•	
Part No.	Dimensions	<b>Ship Wt</b> 6 lbs 11 lbs
Part No.  ■ 408JA-52*	Dimensions 1 ½'H x 2'W	6 lbs
Part No.  ■ 408JA-52*  ■ 408JB-52*	Dimensions 1 ½ H x 2 'W 2'H x 3'W	6 lbs 11 lbs 21 lbs
Part No.  ■ 408JA-52*  ■ 408JB-52*  ■ 408JC-52**	Dimensions 1 1/2 H x 2 'W 2 'H x 3 'W 3 'H x 4 'W	6 lbs 11 lbs

Ultra slim profile virtually disappears on the wall! Lightweight for easy handling and installation.









Balt® & Best-Rite® are brand divisions of MooreCo Inc.

2885 Lorraine Ave | Temple, TX 76501 p: 800.749.2258 | f: 800.697.6258

www.moorecoinc.com

\*Billed at dimensional weight of 70 lbs due to box dimensions.