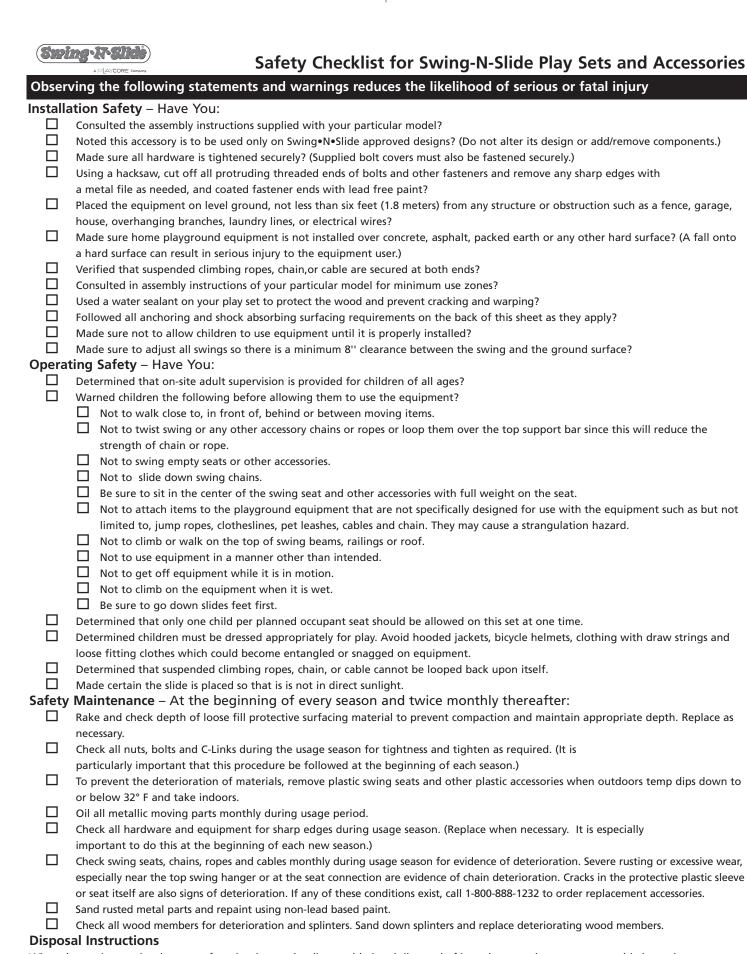


1-800-888-1232



When the equipment is taken out of service, it must be disassembled and disposed of in such a way that no unreasonable hazards will exist at the time the set is discarded.

Important! Additional Safety Instructions for all Swing-N-Slide Playground Equipment. Save this instruction sheet in the event the manufacturer needs to be contacted.

 \odot



Swing-N-Slide® warrants its Custom Ready-to-Build Play Set kits and accessories to be free from defects in workmanship and materials, under normal use and conditions, for a period of 5 years.

MANUFACTURER'S 5 YEAR LIMITED WARRANTY

Swing-N-Slide® warrants its No-Cut and Wood Complete Ready-to-Assemble Play Set kits against wood rot and termite damage, and to be free from defects in workmanship and materials, under normal use and conditions, for a period of 5 years for structural wood components.

Cosmetic defects that do not affect the structural integrity of the product, or natural defects of wood such as warping, splitting, checking, twisting, shrinkage, swelling or any other physical properties of wood that do not present a safety hazard, are not covered by this warranty.

MANUFACTURER'S ONE YEAR WARRANTY

Swing-N-Slide® warrants its canopy roofs and/or tarps, and Timber GLOVE lumber wrap to be free from defects in workmanship and materials, under normal use and conditions, for a period of one year.

Swing-N-Slide® will repair, or at its discretion, replace any part within the stated warranty period which is defective in workmanship or materials. This decision is subject to verification of the defect upon delivery of the defective part to Swing-N-Slide® at 1212 Barberry Drive, Janesville, Wisconsin, 53545. Any part(s) returned to Swing-N-Slide® must have prior approved Return Authorization Number and proof of purchase, including the date of purchase. This warranty is valid only if the product is used for the purpose for which it was designed and installed at a residential, single family dwelling. This warranty is void if the product is put to commercial or institutional use. This warranty does not cover (a) products which have been damaged by acts of Nature, negligence, misuse, or accident, or which have been modified or repaired by unauthorized persons; (b) the cost of labor; or the cost of shipping the product, any part, or any replacement product or part.

Swing-N-Slide® DISCLAIMS ALL OTHER REPRESENTATIONS AND WARRANTIES OF ANY KIND, EXPRESS, IMPLIED, STATUTORY OR OTHERWISE, INCLUDING THE IMPLIED WARRANTIES OF MERCHANTIBILITY AND FITNESS FOR A PARTICULAR PURPOSE. Swing-N-Slide® WILL NOT BE LIABLE FOR ANY INCIDENTAL OR CONSEQUENTIAL DAMAGES. This warranty is non-transferable and does not extend to the owners of the product subsequent to the original purchaser. Some states do not allow limitations on implied warranties or exclusion of incidental or consequential damages, so these restrictions may not be applicable to you. This warranty gives you specific legal rights. You may also have other rights, which vary from state to state.

This warranty also does not apply to:

- Structures not erected, maintained or inspected in conformance with Swing-N-Slide® installation plans
- Structures that have had parts added or substituted not in conformance with Swing-N-Slide® installation plans
- Parts that have been modified, altered or misused
- Parts that have not been used as designed or intended
- \bullet Damage due to acts of Nature, vandalism, abnormal use or abuse as determined by $\textbf{Swing-N-Slide} \circledast$

3

(:

PROJECT 514

KODIAK 514 PROJECT LUMBER LIST THIS LIST IS IN ADDITION TO LUMBER REQUIRED BY PROJECT 512 (4) 2" × 4" × 8' (1) 2" × 4" × 10' (2) 5/4" × 6" × 10'						
KODIAK 514 ROCK WALL LUMBER						
47"						
(1) 2" x 4" x 96"						
48"	48"					
(1) 2" x 4" x 96"			40			
	I					
30"	30" 30"		30"			30"
(2) 5/4" x 6" x 120" KODIAK 514 TURBO L						
25-1/2" (1) 2" x 4" x 96"	25-1/2"		23"			
	40"		4/411 0 4/411			
18" 18" (1) 2" x 4" x 96"	18"	11-	1/4" 8-1/4"	8-1/4"	\sim	
					23"	
54" (1) 2" x 4" x 120"			30"			

۲

-

4

PROJECT 514

How to select the correct fastener

۲

Use these 3 pictorial guides to help select the correct fastener(s) for the lumber attachment you are making. Each diagram will highlight the correct number of fasteners to use, and where to attach them.



(4) 2-1/2" screws Apply the 2-1/2" screws to secure the 5/4" boards to the 4" x 4" uprights as shown.



(1) 2" lag screw

۲

After attaching the 2 1/2" screws, apply the center (1) 2" lag screw as shown for additional support.

2" x 4" to 4" x 4"

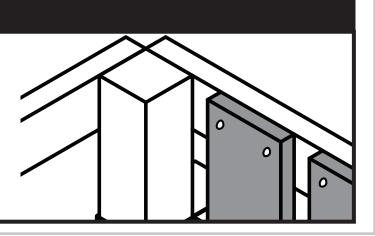
(3) 2-1/2" screws

Apply 2 1/2" screws to the 2" x 4" boards when attaching to 4"x 4" uprights.

5/4" x 6 to 2" x 4"

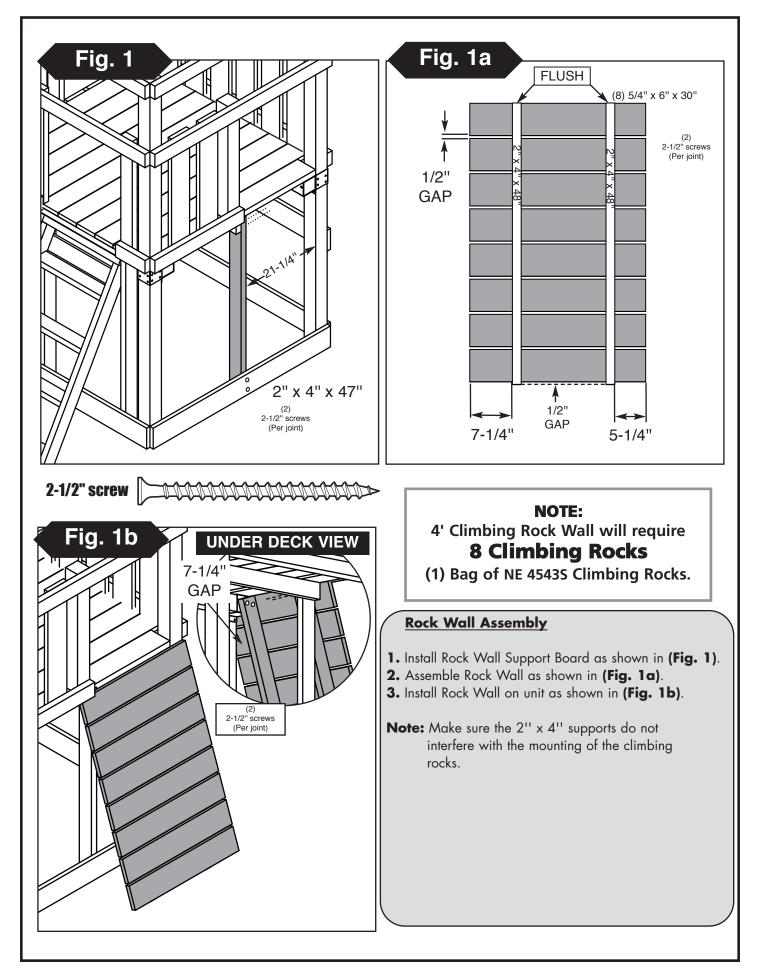
(2) 2" screws

Use 2" screws when mounting 5/4" boards to 2" x 4" boards.



Base of unit

PROJECT 514



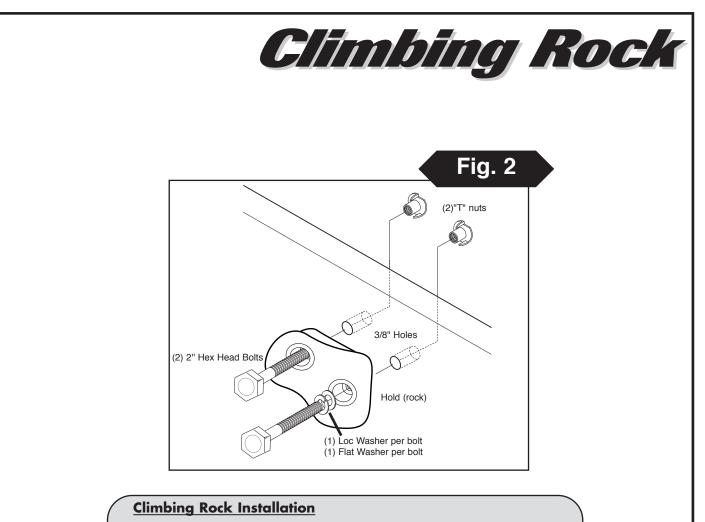
۲

-🕸--

6

 (\bigstar)

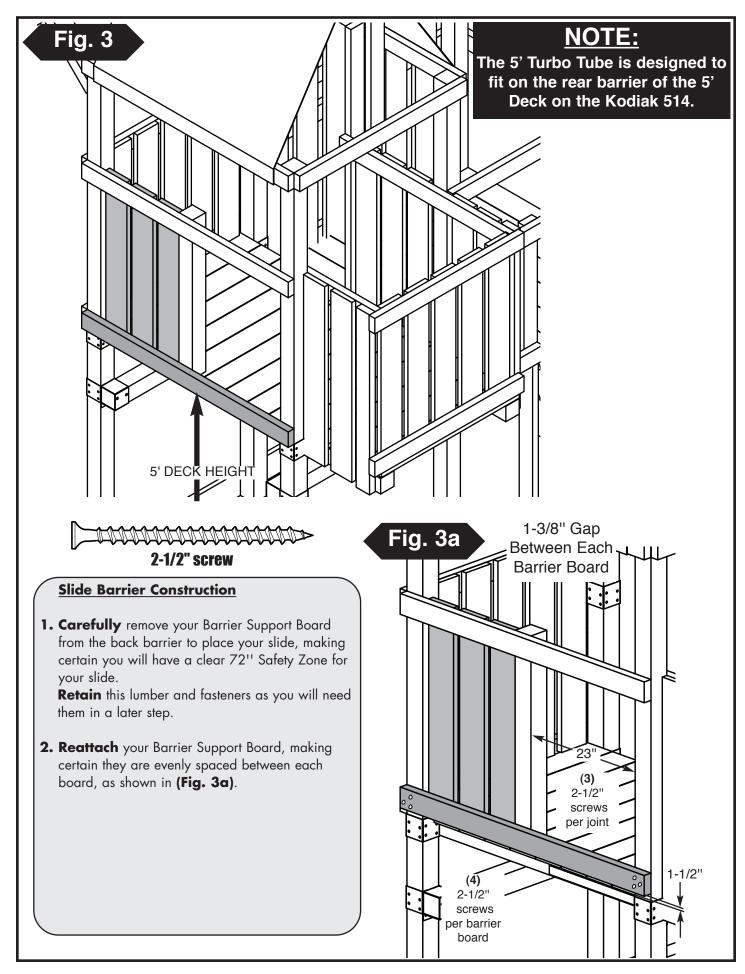
PROJECT 514



۲

- Mark locations of Climbing Rocks on the Climbing Wall in a pattern that will easily allow your child to climb to the deck. Make sure the bolt hole locations are clear of wall supports before drilling.
- 2.Drill holes through the wall at the desired locations using a 3/8" drill bit. Install Climbing Rocks as shown in (**Fig. 2**).
- **3.** Make sure the Climbing Wall and Climbing Rock connections are secure before allowing any children to play on the Climbing Wall.



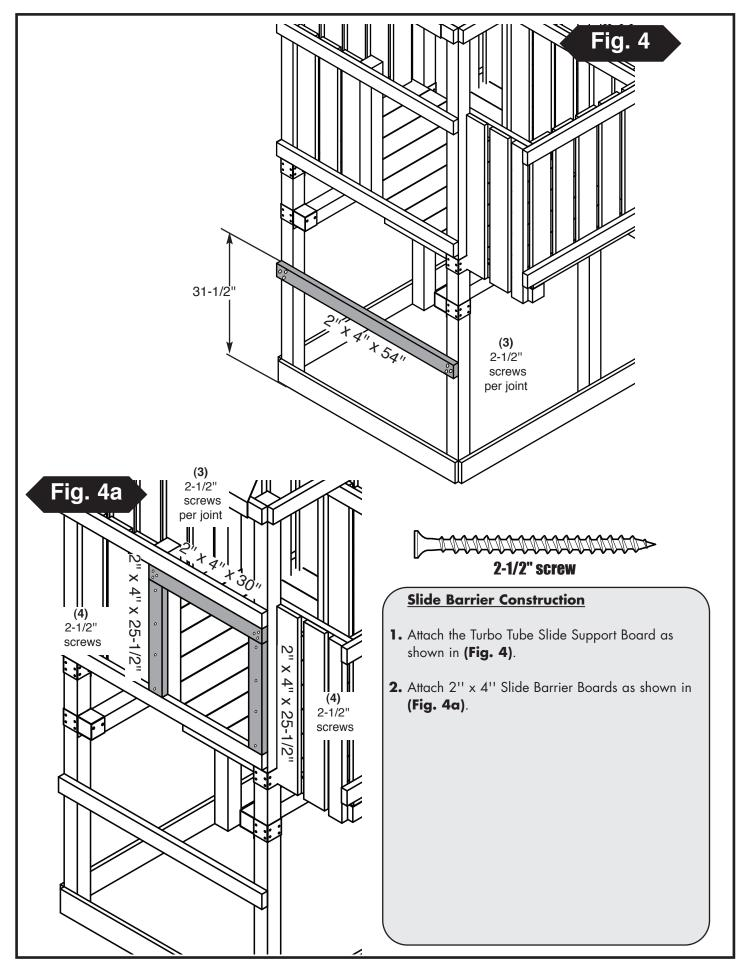


۲

8

(�)

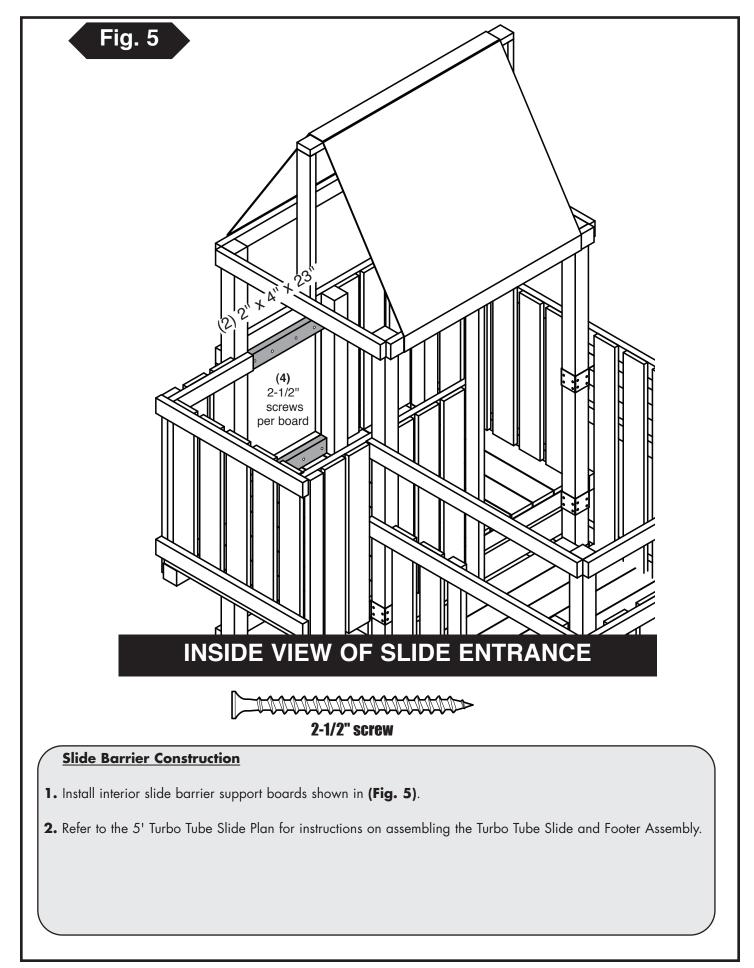
PROJECT 514





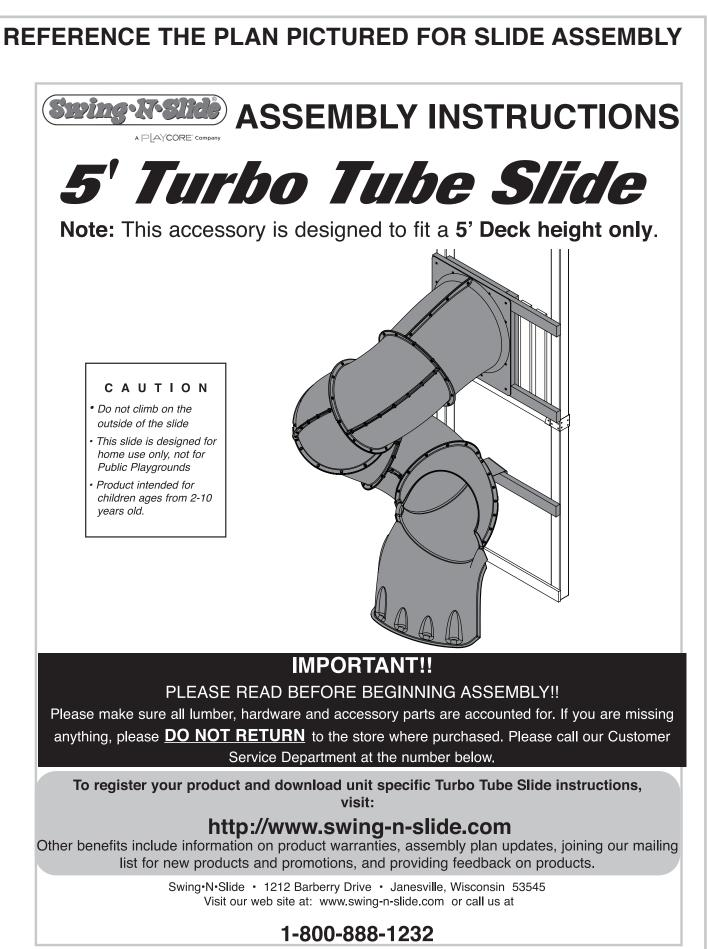
PROJECT 514

۲



10

PROJECT 514



۲

11



۲

-