P@LYWOO

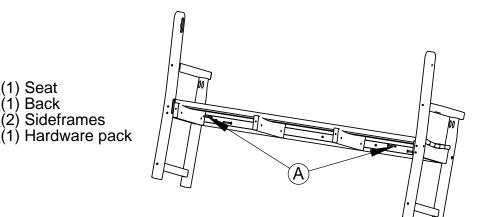
Intelligent Design™

Model: TGB60

(1) Seat 1) Back

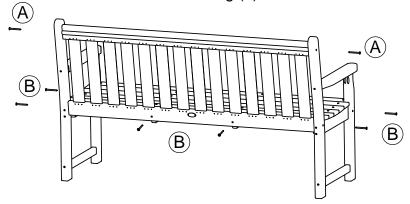
Step 1

Attach sideframes to seat using (4) 13/4" chair bolts DO NOT TIGHTEN!!



Step 2

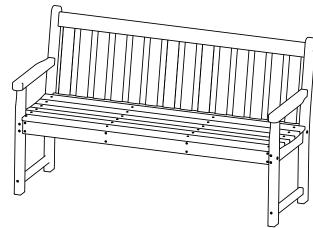
- Attach back to sideframes using (2) 13/4" chair bolts into the tube on top and (4) 2½" screws on bottom
- Attach center of the back to the seat using (2) 2½" screws



TOOLS NEEDED

4MM T-HANDLE HEX KEY (INCLUDED)

Step 3 Tighten the 1¾" chair bolts from Step 1



Qty. Description

6

6

A - 1/4-20 X 1-3/4 WAFER SHCS



